

# Kiribati Development Plan 2016-19

# **Government of Kiribati**



Towards a better educated, healthier, more prosperous nation with a higher quality of life

# Contents

Acronyms	. iii
Map of Kiribati	V
Foreword	1
Introduction	2
The Vision	4
Guiding Principles of the Plan	5
Review of Progress of the 2012-15 KDP	6
2016-19 Key Priority Area 1: Human Resource Development	15
Situation Analysis	15
Goals and Strategies	19
2016-19 Key Priority Area 2: Economic Growth and Poverty Reduction	22
Situation Analysis	22
Goals and Strategies	27
2016-19 Key Priority Area 3: Health	30
Situation Analysis	30
Goals and Strategies	34
2016-19 Key Priority Area 4: Environment	36
Situation Analysis	36
Goals and Strategies	38
2016-19 Key Priority Area 5: Governance	.40
Situation Analysis	.40
Goals and Strategies	42
2016-19 Key Priority Area 6: Infrastructure	.44
Situation Analysis	44
Goals and Strategies	
Monitoring and Evaluation for Results	
Annex A: Country Results Framework for 2016-19	50
Annex B: The Link between the KDP, Sustainable Development Goals, Istanbul Plan of	
Action, SIDS Accelerated Modalities of Action (SAMOA) Pathway and the Framework fo	r
Pacific Regionalism	66

# List of Figures

Figure 1: Links between the KDP and Ministry Operational Plans	3
Figure 2: Net Enrolment Rates, Primary School, Kiribati, 2011-2014	16
Figure 3: Net Intake Ratio, Kiribati, 2011-14	17
Figure 4: Proportion of Qualified and Certified School Teachers, Kiribati, 2011 to 2014	18
Figure 5: Real GDP per capita, and Real Growth in GDP, Kiribati, 2004 to 2014	22
Figure 6: Public and Private Sector KPF Contributors, Kiribati, 2009-2015	23
Figure 7: Revenue, Expenditure, Deficits and Surpluses, Kiribati, 2007-2015	24
Figure 8: Seamen's Remittances, 2000 to 2014	
Figure 9: Infant and Under 5 Mortality Rates, Kiribati, 1991 to 2013	30
Figure 10: Incidence of TB and Treatment Success Rate, Kiribati, 1990-2014	
Figure 11: Incidence of Diabetes, Kiribati, 2002-14	32
Figure 12: Amputations in Kiribati, 2002 to 2014	32
Figure 13: New HIV Positive Cases, Kiribati, 1991 to 2014	33
Figure 14: Share of Energy Output by Source, Kiribati, 2014	45
Figure 15: Solar Connections to Outer Islands, Kiribati, 2004-14	45
List of Tables	
Table 1: Major Achievements of the 2012-15 KDP	7
Table 2: Official age for school level and total enrolments, Primary School Sector, Kiriba	ıti,
2011-2014	17
List of Boxes	
Box 1: Graduation from Least Developed Country Status for Kiribati	6

### **Acronyms**

ADB Asian Development Bank

AIDS Acquired Immune Deficiency Syndrome

CEDAW Convention on the Elimination of all forms of Discrimination against Women

CYPFW Children, Young People and Family Welfare DCC Development Coordinating Committee

EEZ Exclusive Economic Zone

ESGBV Eliminating Sexual and Gender Based Violence

FDI Foreign Direct Investment FFA Forum Fisheries Agency FNU Fiji National University

FSM Federated States of Micronesia

GBV Gender Based Violence
GDP Gross Domestic Product
GNI Gross National Income
GOK Government of Kiribati
GPI Gender Parity Index

HICIS Healthy Islands Core Indicators Set

HIES Household Income and Expenditure Survey

HRD Human Resource Development

ICT Information and Communications Technology

JSS Junior Secondary Schools

KAIP Kiribati Aviation Investment Project

KDP Kiribati Development Plan

KHIS Kiribati Health Information Service
KIEP Kiribati Integrated Environment Policy

KIT Kiribati Institute of Technology

KJIP Kiribati Joint Implementation Plan on Climate Change and Disaster Risk

Management

KNAO Kiribati National Audit Office KNSO Kiribati National Statistics Office

KOIL Kiribati Oil Company KPA Key Priority Area KPF Kiribati Provident Fund

KPPS Kiribati Police and Prisons Service
KSEC Kiribati Solar Energy Company
LDC Least Developed Country

M & E Monitoring and Evaluation

MCIC Ministry of Commerce, Industry and Cooperatives

MDGs Millennium Development Goals

MCIC Ministry of Commerce, Industry and Cooperatives

MCTTD Ministry of Communication, Transport and Tourism Development
MELAD Ministry of Environment Land and Agriculture Development

MFAI Ministry of Foreign Affairs and Immigration
MFED Ministry of Finance and Economic Development

MFMRD Ministry of Fisheries and Marine Resources Development

MHMS Ministry of Health and Medical Services

MIA Ministry of Internal Affairs

MLHRD Ministry of Labour and Human Resource Development MLPID Ministry of Line and Phoenix Islands Development

MoE Ministry of Education MOP Ministry Operational Plan

MPWU Ministry of Public Works and Utilities

MS1 Monthly Consolidated Statistical Report (Health)

MTC Marine Training Centre

MWYSA Ministry for Women, Youth and Social Affairs

NCD Non Communicable Diseases
NEPO National Economic Planning Office
NGOs Non-Government Organisations

NIR Net Intake Ratio

OB Office of Te Beretitenti

ODA Official Development Assistance

PHC Primary Health Care

PIFS Pacific Islands Forum Secretariat
PIPA Phoenix Island Protected Area
PNA Parties to the Nauru Agreement

PNG Papua New Guinea

PPP Public Private Partnership
PSO Public Service Office
PUB Public Utilities Board
PVU Plant and Vehicle Unit

RERF Revenue Equalisation Reserve Fund
SDG Sustainable Development Goals
SIDS Small Island Developing States
SPC Secretariat of the Pacific Community

SPREP Secretariat of the Pacific Regional Environment Programme

SOEs State Owned Enterprises SOIs Statements of Intent SS Senior Secondary

STAKI Standardised Tests for Achievement in Kiribati
STSISP South Tarawa Sanitation Improvement Sector Project

STR Student to Teacher Ratio

TAFE Technical and Further Education

TB Tuberculosis

TSKL Telecom Services Kiribati Limited

TVET Technical and Vocational Education and Training

UN United Nations

UNESCAP United Nations Economic and Social Commission for Asia and the Pacific

UNDP United Nation Development Programme
UNFPA United Nation Fund for Population Activities

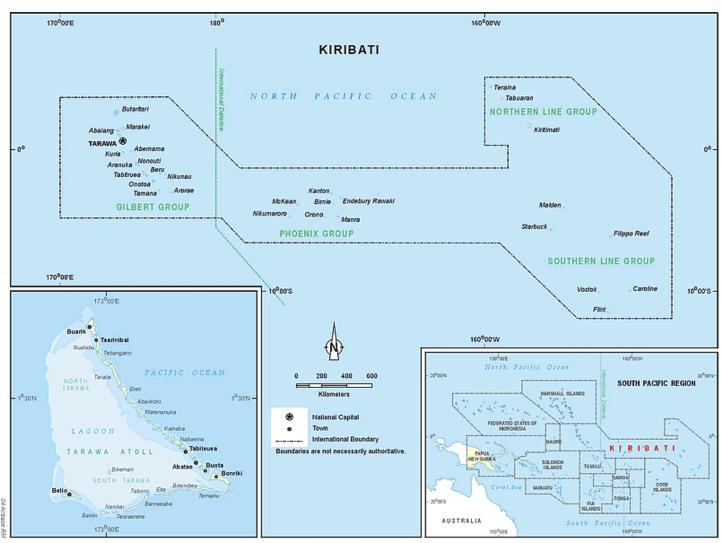
UNICEF United Nation Children's Fund

VAT Value-Added Tax

WCPFC Western and Central Pacific Fisheries Commission

WHO World Health Organization

# Map of Kiribati



#### **Foreword**



Although this is the tenth Kiribati Development Plan (KDP), it is the first development plan of the new government of President Taneti Maamau and his political party, *Tobwaan Kiribati Party* (TKP) following his landslide victory in the nation-wide presidential election on March 9<sup>th</sup> this year. The Plan emphasises the government's priorities for development including income generation programs to improve prosperity, better and cheaper education for our students, a healthier community

and more job opportunities at home and abroad.

The vision of the Plan "Towards a better educated, healthier, more prosperous nation with a higher quality of life" underlines the typical challenges facing a small island state like ours. The mission of this KDP is to promote better education, better health and inclusive sustainable economic growth and development through the implementation of higher education standards, the delivery of safe, quality health services and the application of sound economic policies.

Essentially, this KDP is a continuation of the predecessor plan with a few adaptations to incorporate the policies of this new government. The Plan focuses on the following six key priority areas (KPAs): Human Resources Development, Economic Growth and Poverty Reduction, Health, Environment, Governance, and Infrastructure which are in line with the TKP *Motinnano* (political manifesto).

The road to economic success is indeed long and hard for us, given the severe resource and structural constraints we face. However, this should not be a cause for despair. The development experience of the more successful small island states elsewhere has indicated that rapid and sustained economic growth and development for the small island states is not a hopeless dream, but an achievable reality provided the right policies and institutions are in place.

In everything we do, we recognize that success is founded on partnership and cooperation. We call upon the international and donor community therefore to continue to support us in our efforts to accomplish the development aspirations of this KDP. As a small developing island nation with limited resources, we simply cannot shoulder our development responsibilities alone.

I urge all stakeholders, the private sector, civil society and churches to work together with Government and to align their development efforts toward achieving this Plan's objectives and vision. Together we can usher in a new era that is more just, resilient, and inclusive.

Honourable Teuea Toatu PhD Minister for Finance and Economic Development

### Introduction

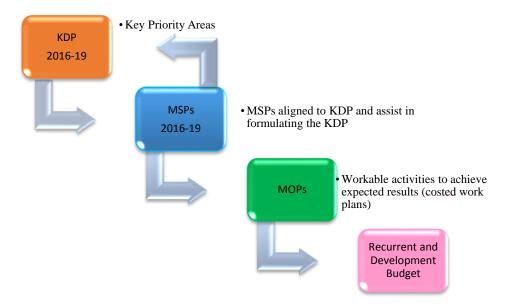
The Kiribati Development Plan (KDP) for 2016-19 is the guide for formulating policies and programs to advance inclusive economic development in Kiribati. The preparation of the plan has been assisted by the production of Ministry Strategic Plans by each Ministry and agency of the Government. As well, discussions about the nature and purpose of the Plan has occurred with civil society and the private sector. They have also provided feedback on drafts of the Plan. The final Plan has been produced after widespread consultation with the Ministries concerned. The lead Division in the preparation of the Plan was the National Economic Planning Office in the Ministry of Finance and Economic Development. NEPO was ably assisted by Sanjesh Naidu of the Pacific Office of United Nations Economic and Social Commission for Asia and the Pacific (UNESCAP) and Bill Paterson of the Pacific Regional Infrastructure Facility.

The KDP 2016-19 takes into account various international obligations that the Government of Kiribati has assented to. These include the Sustainable Development Goals (SDGs), the Istanbul Plan of Action, the Small Island Developing States (SIDS) Accelerated Modalities of Action (SAMOA) Pathway and the Framework for Pacific Regionalism. Annex B shows the links between these obligations and the KDP. In particular, all SDG targets and indicators have been reviewed and assessed for relevance to Kiribati's context, including initial country conditions in each Key Priority Area and accounting for progress possible in the four-year timeframe of this Plan. A pathway approach to progressing towards achievement of the SDG's has been adopted, cognisant of guiding principles underscored in the 2030 UN Development Agenda, namely the need to account for national realities, capacities, levels of development and respecting national policies and priorities.

All projects that are proposed by Ministries, agencies, NGOs and Island Councils have to be aligned with the principles of the KDP. The KDP provides a framework for development so that donors and government agencies have a clear understanding of the policy directions of the Government. The Plan provides an invaluable reference for development partners in aligning their assistance objectives with the priorities of the Government of Kiribati.

Ministry Strategic Plans (MSPs) for the period 2016-19 are aligned with the KDP and provide the guiding framework for each Ministry to focus on technical, administrative and operational strategic issues. MSPs also guide the broad priorities of the KDP in both a top-down and bottom-up approach. Ministerial Operational Plans (MOPs) set out costed activities to progress the MSPs and feed into the budget process for the preparation of the recurrent and development budgets. The links between the KDP and the operational plans and budget are described in Figure 1.

Figure 1: Links between the KDP and Ministry Operational Plans



The KDP 2016-19 has also taken into account the Mid-Term Review of the 2012-15 KDP which was undertaken by representatives from the National Economic Planning Office (NEPO), United Nations Development Programme in Asia and the Pacific, (UNESCAP), UNDP Pacific Centre, Secretariat of the Pacific Regional Environment Programme (SPREP), and the Pacific Islands Forum Secretariat (PIFS). Lessons learned from the 2012-15 KDP Mid-term Review have been incorporated into the design of the 2016-19 Plan.

The Country Results Framework (Annex A) outlines the longer-term objectives, strategies and key performance indicators which will form the basis for monitoring the KDP.

The front cover photograph (traditional dancers at the Independence Day celebrations) was taken by Ros Clarke.


#### The Vision

The vision of the 2016-19 KDP is "Towards a better educated, healthier, more prosperous nation with a higher quality of life".

This vision encompasses the major goals of providing for a better educated and more highly qualified population to prepare students for future employment, as well as improving the health conditions of the nation and setting the strategies for a more prosperous community.

The mission of the 2016-19 KDP is "To promote better education, better health and inclusive sustainable economic growth and development through the implementation of higher education standards, the delivery of safe, quality health services and the application of sound economic policies."

The KDP recognises the vital importance of a committed engagement by households, communities, local and national governments, civil society and the private sector towards the future development of Kiribati.



# **Guiding Principles of the Plan**

A number of Guiding Principles will be followed in pursuing the Kiribati Development Plan's Vision.

Credible national policies and strategies focussed on key underlying areas of priority will drive the KDP's implementation. Underlying areas of priority (based on Ministry Strategic Plans and consultations) will include:

- Managing population growth;
- Strengthened governance;
- Improved infrastructure;
- Stable macroeconomic framework;
- Economic growth;
- Improved access to basic services;
- Improved health standards;
- Climate change adaptation;
- Improved education standards;
- Reduced poverty;
- Gender equity and the empowerment of women; and
- A clean environment.

Kiribati, as part of the global community, has made commitments within global bodies such as the United Nations, as well as, within regional groupings such as the Pacific Islands Forum. The Government will pursue these commitments in the interest of Kiribati and its citizens, while taking into account national realities, capacities, and respecting national policies and priorities.

Of particular importance are the commitments to the: 2030 Agenda for Sustainable Development that was adopted by the UN General Assembly in September 2015; the Istanbul Plan of Action for Least Developed Countries (LDCs); SIDS Accelerated Modalities of Action (S.A.M.O.A.) Pathway, Outcome of the Third International Conference on Small Island Developing States; and Framework for Pacific Regionalism. These global and regional commitments reinforce and complement Kiribati's national priorities. The Government of Kiribati is committed to achieving the goals and objectives associated with these international commitments. Where appropriate, policies in this Plan have been made consistent these global commitments. Annex B illustrates how this Plan maps against selected global commitments.

The KDP is also consistent with the Busan Partnership for Effective Development Cooperation which requires, inter alia, ownership of national development priorities and accountability for its implementation.

The means of implementation is a critical challenge in Kiribati. Significant attention to mobilising necessary technical capacity, funding (including through development cooperation) and tailoring institutional arrangements to support the achievement of Key Performance Indicators (KPIs) will remain a key focus of Government.

# Review of Progress of the 2012-15 KDP

With 33 coral atolls and islands spanning an area of 3.5 million square kilometres of ocean in the Pacific, Kiribati is constrained by geographic isolation, high transport and shipping costs and a low population base. The very nature of the relative infertility of its coral islands prohibits agricultural production on a large scale. The population in 2010<sup>1</sup> was 103,058 and is spread out over 24 islands.

UNDP Human Development Indicators in 2014 place Kiribati at a low figure of 133 in the country ranking, unchanged from 2013.<sup>2</sup> In 2015, the UN Committee for Development Policy reviewed the status of Kiribati as a Least Developed Country (LDC) and decided not to recommend graduation at this time but to review the situation in 2018, for possible graduation in 2021. The main reason for the decision was the economic vulnerability of Kiribati.

#### Box 1: Graduation from Least Developed Country Status for Kiribati

The Committee for Development Policy (CDP) of the UN concluded its triennial review of the list of LDCs in March 2015. The Committee found that Kiribati fulfilled the criteria for graduation from least developed country category for the second consecutive time. However, the Committee deferred its decision on a recommendation for graduation for Kiribati to the next triennial review which will be held in 2018. Kiribati was regarded as having the highest level of vulnerability of all countries and there were also concerns about the sustainability of its current level of income. The situation of Kiribati will be reviewed again in 2018.

There are three criteria that the CDP uses for graduation: GNI per capita (averaged over three years) above a certain level; human resource weakness (based on indicators of nutrition, health, education and adult literacy); and economic vulnerability (based on instability of agricultural production, instability of exports of goods and services, economic importance of non-traditional activities, merchandise export concentration, handicap of economic smallness, and the percentage of population displaced by natural disasters).

For Kiribati to be in a situation to graduate from LDC status, the economic vulnerability criterion will have to be satisfied.

The 2016-19 KDP will address the eight key priority areas of the Istanbul Programme of Action:

- (a) Productive capacity
- (b) Agriculture, food security and rural development
- (c) Trade
- (d) Commodities
- (e) Private Sector development
- (f) Human and social development
- (g) Multiple crises and other emerging challenges
- (h) Mobilising financial resources for development and capacity building
- (i) Good governance at all levels

The population growth in 2010 was 2.2 per cent but South Tarawa's growth rate was 4.4 per cent compared with 0.2 per cent in all the other islands combined. This growth in South

<sup>&</sup>lt;sup>1</sup> Kiribati Population Census 2010, KNSO

<sup>&</sup>lt;sup>2</sup> UNDP, Human Development Report. 2014.

Tarawa reflects the continual migration of people from the outer islands to the cash economy of South Tarawa. This equates to a doubling by the year 2026 when the population of South Tarawa would be 100,000. This population growth in South Tarawa has placed severe burdens on the supply of basic services such as sanitation and water. Kiribati has adopted a Population Implementation Strategy which promotes healthy family concepts and family planning. The strategy intends to stem outer island migration by improving access to economic and social infrastructure to the outer islands and ensure that all people of Kiribati can access the associated opportunities.

The long term issue that threatens the sustainability of economic development in Kiribati is Climate Change. Kiribati is working with donors to finance adaptation programs which will be vital for a nation with the majority of its land lying just above sea level. Climate Change needs to be acted upon at a global level.

The table below summarises the main achievements of the 2012-15 KDP. Significant improvements occurred with Key Priority Area (KPA) 1 (Human Resource Development), KPA 2 (Economic Growth and Poverty Reduction), KPA 4 (Environment), KPA 5 (Governance) and KPA 6 (Infrastructure). Improvements made under KPA 2 include school enrolment levels which have risen in 2014 and tests for literacy and numeracy had improved from 2011 to 2013. Improvements have been made in health, but Non Communicable Diseases (NCDs), child mortality, maternal mortality and Tuberculosis (TB) remain problem areas.

Table 1: Major Achievements of the 2012-15 KDP

KPA	Achievement	Comments		
KPA 1: Human Resource Development	On Target	New Act passed by Parliament. Improvements in donor coordination, development of teachers and curriculum. Teacher registration regulations developed. Infrastructure improvements. Level of enrolments the major challenge but improvements he been made in 2014. Standardised tests in literacy an numeracy showed overall improvements between 20 and 2013.		
KPA 2: Economic Growth and Poverty Reduction	On Target	Real economic growth of 5.4%, 5.8% and 2.4% in 2012, 2013 and 2014 respectively. Expectations that growth will continue in 2015. Higher than expected revenue from fishing license fees has meant surpluses in 2013, 2014 and 2015. VAT and Excise taxes introduced and Customs Duties abolished. SOE reforms being implemented. Rationalisation of the copra industry has commenced. TSKL privatised. Still work to do in public financial management.		
KPA 3: Health	Mixed	Some progress in key areas. NCDs still a challenge. 12 islands have been declared open defecation free. TB rates still high. Maternal mortality and child mortality rates are still high. More doctors are employed. More doctors have returned after graduation from Cuban		

KPA	Achievement	Comments		
		medical school. Improvements in reproductive health. Infrastructure improvements.		
KPA 4: Environment On Target In page principle of the pri		PIPA region declared free from commercial fishing from 1 January 2015. Kiribati Joint Implementation Plan on Climate Change and Disaster Risk Management released in August 2014. Kiribati Integrated Environment Policy (KIEP) adopted in June 2013. More mangrove plantings on 9 islands. Improvements in solid waste management made with partner support. More support for agricultural production. Sustainable extraction of construction aggregates established as an enterprise in 2014.		
KPA 5: Governance	On Target	The instrument of accession to the UN Convention Against Corruption and the UN Convention on the Rights of Persons with Disabilities signed in Septemb 2013. Greater efforts to counter violence against women. Establishment of a Ministry for Women, Youth and Social Affairs in 2014. Family Peace Bill passed in 2014. Children, Young People & Family Welfare (CYPFW) Act enacted in May 2013. A Climate Change and Climate Risk Communications Strategy 2013-16 developed. Whole-of-Government Communication Strategy adopted in November 2012.		
KPA 6: Infrastructure	On Target	Kiribati Roads Rehabilitation Project scheduled to finish in June 2016. Betio Hospital rehabilitation completed in 2014. Betio wharf construction completed in 2014. Kiribati Aviation Investment Project commenced. South Tarawa Sanitation Improvement Sector Project has commenced. Telecommunications Act was passed in 2013 encouraging competition in the communications sector and TSKL was sold to a new operator ATHKL in 2015. Solar projects in the outer islands completed in 2015, providing electricity for villages, small businesses and schools. Two grid-connected solar projects have been completed in 2015 and a third renewables project is in progress, increasing peak power capacity on S Tarawa by 30%. Water resource management and supply efficiency are being improved on S Tarawa, Kiritimati and outer islands.		

The full report on the progress of the 2012-15 KDP can be found on the MFED website<sup>3</sup> as well as the mid-term review of the 2012-15 KDP. The major accomplishments towards progressing the 2012-15 KDP have been:

#### **KPA 1: Human Resource Development**

- The Education Act was passed by Parliament in December 2013
- A new language policy was approved by Cabinet in 2012 which transitions from Te-Kiribati to English in Year Three.
- Thirteen Island Education Coordinators were established to support the quality of education in each school on the outer Islands.
- A national curriculum framework has been introduced.
- Improved governance and management, local community involvement, and teacher quality.
- The long term trend of a decline in the net enrolment rate for males and females in primary education was abated in 2014 with high net enrolment rates.
- The transition rates from Primary education to Secondary education in 2014 were reasonably high at 84.4 per cent for males and 90.9 per cent for females.
- Information on the proportion of new entrants requires further investigation as the data varies according to the source for the population base information.
- Standardised tests in literacy and numeracy showed overall improvements between 2011 and 2013.
- In 2014, the vast majority of primary teachers and had the minimum academic qualifications for working as teachers (qualified) but only just over half had attained the minimum teacher training (certified). Overall, approximately two thirds of combined junior and senior secondary, and senior secondary teachers were qualified to teach, while 60 per cent were certified in their respective sectors. On-going initiatives are in place to improve this situation.
- Kiribati has achieved gender parity in primary education. Gender balance in education is an issue in secondary education in Kiribati with the number of female students vastly outnumbering the number of males. For secondary education, total female enrolments ranged from 10 per cent higher in Form 1 to 60 per cent higher in Form 7 in 2014.
- A Technical and Vocational Education and Training (TVET)Strategy has been developed.
- An Auspice Agreement is operating between the Kiribati Institute of Technology (KIT) and TAFE South Australia resulting in all KIT courses having Australian accreditation, with each course needing to meet the standards within the Australian TVET Quality Framework.
- The merger of Kiribati School of Nursing with KIT provided KIT a greater diversity of courses in the health and community services sector as well as the opportunity to establish an additional campus in Bikenibeu.
- In 2015, the Marine Training College (MTC) commenced delivering fisheries training as a result of the merger with the Fisheries Training Centre.
- A Fisheries curriculum was developed in line with traditional overseas employment opportunities as well as emerging ones.

<sup>&</sup>lt;sup>3</sup> www.mfed.gov.ki under "Publications". The progress against the Millennium Development Goals is also available on this website.

 The establishment of Industry Training and Advisory Committees for KIT and MTC provided opportunities for industry stakeholders to dialogue on training requirements to meet industry demands.

#### **KPA 2: Economic Growth and Poverty Reduction**

- GDP growth has been solid over the period of the 2012-15 KDP with growth rates of 5.2 per cent in 2012, 5.8 per cent in 2013 and 2.4 per cent in 2014. The International Monetary Fund (IMF) predicts that economic growth will rise by 3.1 per cent in 2015. This follows a period of volatile fluctuation in growth rates.
- Recent GDP growth has reversed the trend of declining GDP per capita with the GDP per capita at \$1,838 in 2014. However, GDP per capita in Kiribati is still the lowest of all Pacific countries.
- The incidence of basic need poverty in Kiribati was estimated at around 21.8 per cent of the population in 2006. No Household Income and Expenditure Survey has been done since 2006. Food poverty was estimated to be around 5 per cent of the population.
- Unemployment at the 2010 census was 31 per cent with the youth unemployment rate at 54 per cent.
- In Kiribati, the private sector is small in relation to the size of government with the geographical isolation and high costs associated with the importation of goods contributing factors. Nevertheless, Kiribati has experienced strong growth in employment in the private sector over the past 6 years. Data from the Kiribati Provident Fund shows that the number of contributors in the private sector has risen sharply from 2,156 in June 2009 to 3,277 in June 2015, a rise of 51.9 per cent.
- Inflation has remained low with rates increasing by 0.6 per cent in 2015.
- Exports are mainly limited to coconut products and fish. Kiribati is highly reliant on imports of foodstuffs. The huge gap between exports and imports remains relatively unchanged. Exports in 2013 were \$6.8m while imports were \$103.3m leaving a balance of trade deficit of \$96.5 million.
- The long term decline in remittances, a customary source of income through seafarers has been reversed in 2015. Further opportunities for overseas employment such as seasonal workers' schemes in New Zealand and Australia have opened but much more needs to be done here. The White Paper on Northern Australian development opens further potential for low skilled I-Kiribati for future work in Australia.
- On 1 April 2014, the Government introduced a VAT and excise taxes and abolished customs duties.
- The introduction of the VAT and excise taxes will broaden the revenue base and put Kiribati on a more equal footing with the tax structures of other Pacific nations.
- With the introduction of the Vessel Day Scheme, revenue from fishing license fees has increased markedly from \$58.3 million in 2012, to \$89.0 million in 2013 and \$141.6 million. These increased license fees have resulted in Government surpluses in 2013, 2014 and 2015.
- At the end of December 2015, the sovereign wealth fund, the Revenue Equalisation Reserve Fund (RERF), stood at \$756.3 million.
- A Private Sector Development Strategy has been finalised.
- A new Telecommunications Act was passed in April 2013. This Act set the conditions for a competitive market in telecommunications and focused on the

regulator's capacity to manage a competitive market. In May 2015, the Government owned telecommunications company TSKL was privatised, and a framework allowing for a second entrant to the market and for providing services to all outer islands is being established.

- A debt policy has also been introduced to strengthen decision-making processes and avoid expensive commercial borrowing.
- Public Financial Management has been strengthened through focusing on accounting and the links between budget and planning.
- Legislation was approved in May 2013 to improve the governance and management of SOEs. The legislation included the following provisions: (a) the commercialisation of SOEs; (b) the establishment of Community Service Obligations; (c) the introduction of Corporate Plans and Statements of Corporate Objectives; (d) independent selection of SOE directors; (e) the establishment of rules for director eligibility to prevent conflicts of interest.
- 87 per cent of listed SOEs have managed to lodge updated financial statements out of which 64 per cent have lodged 2014 accounts.
- Rationalisation of the coconut industry has commenced
- The new fresh tuna loin processing plant in Betio "Kiribati Fish Limited (KFL)", with longline fishing vessels, has provided further employment and income opportunities.

#### **KPA 3: Health**

- Population growth has been high with a growth rate of 2.2 per cent in the 2010 Population Census. The fertility rate rose from 3.5 in the 2005 population census to 3.8 in 2010 and again to 4.1 in 2011 but there was a decline to 2.7 in 2012. The KDP target for 2015 is less than 3.5.
- The maternal mortality rate rose from 125 in 2010 to 151 in 2014. The KDP target is maternal mortality numbers fewer than two deaths annually by 2015.
- The under 5 mortality rate ranged from 47 to 53 over a four-year period from 2010 to 2013<sup>4</sup>. The KDP target is 22 by 2015. 40 per cent of mothers still give birth outside the public hospital system.
- The ongoing delivery and sustainability of the TB and Leprosy Control Programs are on track.
- The ongoing National Plan for Lymphatic Filariasis and the management of morbidity caused by the disease has been implemented.
- The growth in NCDs is a continuing problem.
- A Bill to strengthen initiatives around tobacco control and alcohol misuse along with the regulations was passed in April 2013.
- Initiatives to prevent and manage diabetes have commenced in South Tarawa.
- Improvements have been made in Mental Health
- Since May 2013, 12 islands have been declared open defecation free.
- Formal training under the Kiribati Internship commenced at the beginning of 2014. The program is intended to provide an internship training program to new medical graduates from the Fiji School of Medicine and Cuba. The return of new overseas

<sup>4</sup> The 2011 Annual Report for the Ministry of Health and Medical Services notes that "In the years 2006 to 2009 there is a dramatic decrease in mortality however this was when the reporting tools changed and this is the likely reason for the decrease".

- trained doctors to Kiribati has boosted doctor numbers, reducing the doctor-patient ratio.
- The implementation of Kiribati National Reproductive Health Policy is underway.
- The Kiribati Child Survival Strategy has been developed.
- The high hospital occupancy rate (above 100 per cent) is an indicator that hospital services are overextended.
- Specialists are still in short supply which has limited the effectiveness and efficiency of health services delivery. However, the number of doctors, nurses and allied health workers are increasing.
- There has been an increase in scholarships for nurses through the TVET programme to support nursing skills upgrades.

#### **KPA 4: Environment**

- The Kiribati Integrated Environment Policy (KIEP) was launched in August 2013.
- The Kiribati Joint Implementation Plan on Climate Change and Disaster Risk Management (KJIP) was released in August 2014. The goal of the KJIP is to reduce the vulnerabilities to the impacts of climate change and disaster risks.
- Specialist positions in climate change planning, waste management, and biodiversity conservation have been added.
- The public and local communities have been actively engaged through informal consultations and programmes to raise public awareness on broader environmental issues.
- In August 2013, a Key Biodiversity Area Analysis report, which took stock of the status of national biodiversity, was launched.
- Significant efforts on solid waste management have been made with donor partner support, upgrading three landfill areas, launching private waste collection, and processing e-waste and bulky waste for export.
- The Phoenix Islands Protected Area (PIPA) was closed to all commercial fishing on 1 January 2015. The closure of PIPA will contribute to the conservation and rejuvenation of fish stocks and to food security.
- Efforts have been made to maximise and sustain agricultural production (crop and livestock) at the household level to provide adequate fresh and healthy food and increase household income.
- Environmentally sustainable extraction and processing of construction aggregates has been established through the enterprise Te Atinimarawa Corporation Ltd (TACL) which began operations in late 2014, dredging, excavating and processing coralline material from the lagoon for commercial supply. This aims to protect beach resilience from sand-mining activity and find alternative livelihoods for beach-miners.
- Coastal resilience continues to be improved with further construction of seawalls
  where appropriate, beach enhancement and expanded planting of mangroves. This is
  funded under the Adaptation Program, road project and Kiribati Government
  programs.

#### **KPA 5: Governance**

- In September 2013, the Government of Kiribati signed the instrument of accession to the UN Convention Against Corruption and the UN Convention on the Rights of Persons with Disabilities.
- The ratification of the two optional protocols to the Convention on the Rights of the Child occurred in 2014.
- The Kiribati Family Health and Support Study published in 2010 shows that violence against women is prevalent. According to the study, 68 per cent ever-partnered women aged 15–49 reported experiencing physical or sexual violence, or both, by an intimate partner. The Kiribati Government has taken steps to counter these high levels of violence against women including the establishment of a Ministry for Women, Youth and Social Affairs (MWYSA) in 2014.
- The Kiribati Shared Implementation Plan is the overarching 4-year framework to operationalize the Elimination of Sexual and Gender Based Violence in Kiribati.
- The Family Peace Act, which aims to ensure the safety and protection of people, who experience or witness domestic violence, was passed by Parliament in April 2014 and enacted in December 2014.
- Moral Education which is related to eliminating domestic violence has been included in the school curriculum for Year 3 to 6. A network for the safety of domestic violence victims (SafeNet) has been set up in Tarawa and the outer islands
- The Children, Young People and Family Welfare Act was enacted in May 2013.
- The 2<sup>nd</sup> Universal Periodic Review Report was presented to the UN Human Rights Council in January 2015 and Responses to the UPR Recommendations were presented to the UN Human Rights Council in June 2015.
- A Juvenile Justice Act was passed in August 2015 and enacted in December 2015.
- The Government established the Kiribati National Human Rights Taskforce in July 2014 with a mandate to oversee implementation of all ratified Human Rights Conventions.
- A Whole-of-Government Communication Strategy was adopted in November 2012.
- The Government has developed a Climate Change and Climate Risk Communications Strategy 2013-16 to increase awareness and understanding of climate change and the risks involved.
- The Government is moving to provide enhanced disclosure and publication of government data to ensure the accountability of government to the community.
- The Employment and Industrial Relations Act consolidated three labour laws into one framework (Employment Ordinance, Industrial Relations Act, Trade Union and Employer Organisations Act) and modernised employment practices to keep pace with changing labour market needs and aspirations in Kiribati. This included providing a framework that enables businesses to grow in the context of providing decent work and enable progressive compliance with ratified ILO conventions.
- The Occupational Safety and Health Bill which introduces occupational health and safety in Kiribati was passed in August 2015.
- The Kiribati National Labour Migration Policy was developed and approved by Cabinet towards the end of 2015. The policy provides a coherent strategy and action plan for labour migration from Kiribati.

#### **KPA 6: Infrastructure**

- The upgrade to the Port at Betio at a cost of \$36.6 million, funded by the Government of Japan, was completed in 2014. It provided an additional 200 m pier length with depth sufficient for medium-size vessels, as well as port handling equipment.
- Reconstruction of South Tarawa's main road and some feeder and urban roads, funded by the World Bank, Australia and the Asian Development Bank (ADB), is estimated to cost \$68 million. Construction commenced in July 2013 and is expected to be completed in early 2016.
- The Kiribati Aviation Investment Project (\$29.6 million) will provide upgrades to the runways and airport facilities on Tarawa and Kiritimati islands and reform airport management, funded by the World Bank, New Zealand and Taiwan. The project commenced in 2014 and is expected to be complete by the end of 2016.
- Efforts are in place to improve and upgrade domestic roads and airfields including the outer islands, using funding support from Taiwan.
- The Solar Energy for the Outer Islands project (US\$5.3 million), implemented by the Kiribati Solar Energy Company and funded by the European Union, was completed in 2015 providing 2,010 solar home kits, 281 solar kits for maneaba, businesses and teacher residences. Another 8 hybrid mini-grid systems for high schools on 18 islands were installed in 2015 with the EU funding. An additional 10,000 small solar lighting kits were provided with Taiwan funding assistance for delivery and installation on all outer islands. A pricing system aimed at supporting the ongoing maintenance and improved sustainability of these different systems will be explored.
- By 2016 three new solar photovoltaic systems will be connected to the Public Utilities Board (PUB) grid on South Tarawa with an additional peak capacity of 1.4 MW, or 30 per cent of peak demand. A Japan-funded 400 kw system was commissioned at Bikenibeu in April 2015 and a 500 kw system funded by the United Arab Emirates was commissioned at Bonriki in September 2015. A World Bank funded 516 kw system is to be installed on roof-tops at four sites and commissioned by mid-2016. With automated power management, the systems are expected to provide about 30 per cent of total demand and to save about \$800,000 in fuel costs annually.
- Pilot trials of other renewable energy options have been conducted on wind generation, coconut oil biofuel, solar-powered water pumps and hybrid mini-grid systems under Italian funding.
- A Taiwan funded project is on-going to build two steel fuel storage tanks which will give KOIL a 2,000 mt additional fuel capacity.
- The protection of fragile water resources and improvement of fresh water supply has been supported under the coordinated efforts of the World Bank funded Kiribati Adaptation Program Phase III (\$10.8 million), Kiriwatsan and the USAID/SPREP support to climate change adaptation initiative. These projects aim to reduce leakage in the transmission main and improve water quality monitoring on South Tarawa, expand rainwater harvesting and groundwater abstraction in North Tarawa and the outer island communities, enhance water security and facilitate sanitation and hygiene improvements in 16 islands, resulting in 12 of them being declared open defecation free by 2015.
- The ADB/Australia South Tarawa Sanitation Improvement Sector Project (\$23.7 million) will see the rehabilitation of South Tarawa's sewer network, saltwater system and ocean outfalls, as well as hygiene awareness programs. Civil works commenced in 2015 and will take two and a half years to complete.

### 2016-19 Key Priority Area 1: Human Resource Development



### **Situation Analysis**

A major challenge is the rapidly increasing population and high unemployment rates of youth and school leavers (which are estimated to be at 2,000 per year). The 2010 Population Census showed that unemployment was 31 per cent while youth unemployment was 54 per cent. Female unemployment was 34 per cent and male unemployment 28 per cent while 62 per cent of young women and 48 per cent of young men were unemployed.

The Basic Education system in Kiribati consists of the first nine years of schooling made up of primary school (grades 1 to 6) and junior secondary school (Forms 1 to 3). These years are supplemented by 4 years of senior secondary schooling undertaken in Forms 4 to 7. Only the primary and junior secondary components of schooling are compulsory and free. Basic education is free of school fees and in 2015 the Government approved subsidisation of stationery for students.

A strategy (Education Partnerships in Kiribati) has being developed to enhance engagement with development partners and other Ministries.

Most post school education (including TVET) is under the management of the Ministry of Labour and Human Resource Development (MLHRD). This education activity is provided by the Kiribati Teachers College (managed by MoE), KIT, MTC (now amalgamated with the Fisheries Training Centre), Kiribati Nursing College, and the Police Training Centre. The Kiribati Teachers College, managed by MoE, is an important exception. It provides preservice programs for the nation's teachers.

A commitment by the Government to inclusive education and to early childhood education has evolved recently. As well, educators see that recent Information and Communication Technologies (ICT) development will have transforming impacts upon learning and curriculum reform. The Government has placed emphasis on increased skills and capacity of teachers. This growth in capability comes from more support for professional development and from the efforts and attributes of teachers themselves. The proposed introduction of regulations for teacher registration will enhance this move towards professional development.

The 2015 Millennium Development Goals related to education will not be achieved. This in particular relates to enrolment rates and survival rates to Class 5.

There is some conjecture as to the accuracy of statistical data for education. The information shows that a key performance indicator, the Primary Education Net Enrolment Rate, has been declining in recent years but 2014 has seen a reversal in this long term decline (see Figure 2). Anomalies in projections of the population of Kiribati from the 2010 Census have resulted in the decision to include projections from two regional authorities, UNDP, labelled 'Population 1' and SPC, labelled 'Population 2'. These projections provide upper and lower range estimates within which true population values may lie.

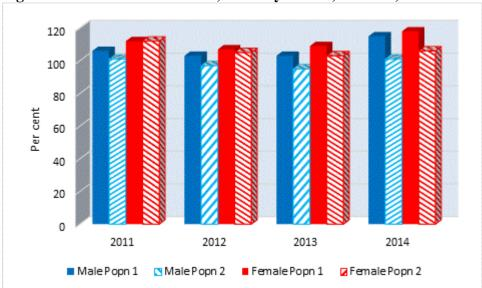


Figure 2: Net Enrolment Rates, Primary School, Kiribati, 2011-2014

Source: MoE

Primary school enrolments declined gradually from 18,138 in 2005 to 16,710 in 2013. In contrast, there were an additional 1,498 enrolments in 2014 (a 9 per cent annual increase). This increase occurred across all four educational districts.

Enrolments within the official age range (6 to 11 years) and total enrolments for the primary school sector were lower in 2012 and 2013 than in 2011, then increased significantly in 2014 (Table 2).

The gender parity index (GPI) measures the ratio of females to males for a given indicator. The GPI for enrolments in Kiribati indicates that enrolment rates were consistently higher for girls compared with boys across the four-year period.<sup>5</sup>

-

<sup>&</sup>lt;sup>5</sup> GPI based on gross enrolment rates for males and females. Enrolment rates have been withheld from this report due to difficulties estimating the school aged population. Refer to the Kiribati Education Digest 2014 for further details.

Table 2: Official age for school level and total enrolments, Primary School Sector, Kiribati, 2011-2014

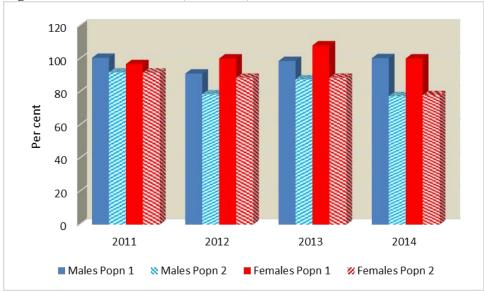
Age Group	2011	2012	2013	2014
6 to 11 years	14,118	13,406	13,460	14,751
<b>Total enrolments</b>	15,468	14,990	14,697	16,194
<b>Gender Parity Index</b>	1.08	1.06	1.07	1.04

Source: KEMIS, MoE, 2015

The Net Intake Rate (NIR) shows the number of new entrants into class one primary who start school at the official primary school start age (six years old) expressed as a percentage of the total population of official primary school entry aged children.

The information is sketchy depending on the population base used. With the UNDP population base, the proportion of new entrants has risen since 2011 when 100.6 per cent of males and 96.8 per cent of females were new entrants. In 2014, the figures had slightly declined to 100.4 per cent for males but rose to 102.3 per cent for females. Using the SPC population data base, the figures had declined from 91.8 per cent in 2011 to 77.5 per cent in 2014 for males and 91.6 per cent in 2011 to 78.1 in 2014.

Figure 3: Net Intake Ratio, Kiribati, 2011-14



Source: MoE

Progression (survival) to Class 5 was marginally higher in 2014 than 2011 (76 per cent vs 74 per cent). There was no change in Class 6 survival rates between 2011 and 2014, which remained stable at approximately 70 per cent.

Performance tests in literacy and numeracy showed improvements between 2011 and 2013. The participation rate for girls exceeds that of boys in Junior Secondary School (JSS) and Senior School (SS), and the gap is widening.

The transition rates from Primary education to Secondary education in 2014 were high at 84.4 per cent for males and 90.9 per cent for females, giving a total of 87.6 per cent.

The minimum academic qualifications required by national authorities for teachers is Form 5 for Primary Teachers and Form 7 for Junior and Senior Secondary Teachers. Certification requires a two year teaching certificate. The trend appears to be showing an overall improvement in the qualifications of teachers in Kiribati schools.

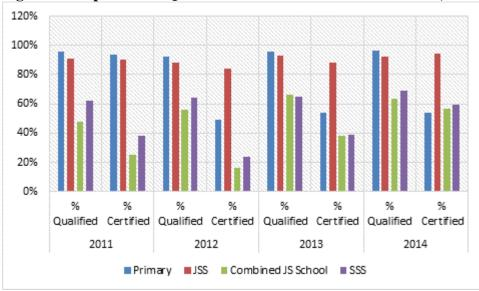


Figure 4: Proportion of Qualified and Certified School Teachers, Kiribati, 2011 to 2014

Source: MoE

Student to teacher ratios (STR) were highest in the primary school sector and increased from 23.3 to 26.4 students per teacher between 2012 and 2014. In 2014, STR was lowest for junior secondary schools at 15.6 students per teacher, while STR's for combined junior/senior secondary schools and senior secondary schools were slightly higher at 17.4 and 17.7 respectively.

The emerging curriculum and assessment development process, modernisation of school facilities and the emphasis on teacher development and school improvement processes should assist in addressing these issues.

Kiribati has been participating in seasonal work schemes in Australia and New Zealand. Though participation has been relatively low compared to other Pacific Islands, 2015 saw new developments in efforts to increase Kiribati's participation in unskilled and low skilled employment and labour migration opportunities including the NZ Fisheries Pilot Project and the Northern Development White Paper for Australia which will allow extended visas for low skilled workers from select Pacific countries including Kiribati. As well, conditions have been applied to the issuance of fishing licenses to increase employment opportunities.

Seafaring has been a main source of employment and income in Kiribati. Seafarers trained at the MTC have for many decades been contributing to the economy through remittances. In 2015, MTC commenced delivering fisheries training as a result of the merger with the Fisheries Training Centre.

The KIT has also invested heavily in developing a strong and positive brand within the Kiribati community. This has resulted in KIT being recognized as a high quality TVET

institution, allowing KIT graduates to receive preferred employment opportunities from local and international companies operating in Kiribati. A key strength of KIT is its ability to offer international standard TVET courses through partnerships with TAFE South Australia, TAFE Queensland East Coast and Fiji National University (FNU). However, poor access, performance, reliability and the high cost of internet connectivity impacts negatively on KIT teaching and administration. Although KIT has achieved significant reforms in workplace behaviour and productivity, the performance of some staff needs to be raised to maintain KIT's strong brand attributes and provide the necessary mentoring and role models for KIT students and graduates.

#### **Goals and Strategies**

Education is a key priority for the development of Kiribati. Having citizens with strong literacy and numeracy skills is the cornerstone of developing a contemporary workforce with the ability to compete internationally and ultimately be in a position to capably mobilise to meet the demand for skills in neighbouring developed countries such as New Zealand and Australia.

While there has been considerable improvement in retention and student performance, there is scope for further improvement and these continue to be the major focus of MoE planning. This has been accompanied by strengthening of the curriculum, now being extended into JSS, and by a strong emphasis on developing both the skills and professionalism of teachers. These emphases will continue into the next planning cycle and will be accompanied by a major initiative in educational leadership.

Initiatives to strengthen English language skills will continue, especially for those students who wish to further their education at overseas institutions and for those teachers seeking professional registration. Evidence of English language proficiency will be a mandatory requirement for proposed regulations for teacher registration.

Investment in associated infrastructure and resources is necessary to foster a conducive learning environment where students are physically and emotionally safe will continue, ensuring that all students have access to the basic facilities and resources needed to achieve improved learning outcomes. Maintenance of existing facilities to preserve standards will be continued.

In addition to quality education and training, there is also a need to focus on inclusive national sport development from grass-roots to the elite level. All strategies to develop and implement national sports at all levels shall be form part of a newly established National Sport Policy.

# Goal 1: Improve the quality of education and training to provide students with the skills and capability to progress to a productive future.

#### Strategies:

• Lift enrolment and participation of 6 year olds in Year 1substantially through promotion of successful early engagement in learning as a critical foundation for further learning.

- Establish a more explicit and sustained focus on the teacher skills needed to transform literacy and numeracy achievement levels in Primary School.
- Support skills development amongst teachers and increasing the professionalism of each teacher through lifting teacher competencies to meet internationally recognized Teacher Service Standards and implement the Teacher Registration Process as part of strengthening professionalism.
- As the critical foundation for ongoing learning and development, accelerate the transition into English in Primary and Junior Secondary School.
- Priority will be given to the further implementation of the National Curriculum and Assessment Framework, setting of national benchmarks, providing curriculum resources and writing of a new syllabus.
- Implement a strategy to integrate emerging developments in ICT into curriculum and school operations.
- Provide healthy and safe school buildings and facilities by reviewing and refocussing the school rehabilitation program in consultation with the Facilities Management Unit and stakeholders.
- Secure ongoing funding for the delivery of the Primary School and Junior Secondary School (JSS) facilities maintenance schedule.
- Effectively implement the Inclusive Education Policy to target children with disabilities and communicate and gain community acceptance of the policy of mainstreaming children wherever appropriate. Also strengthen teacher capabilities to teach to more diverse learning needs and design and develop a supportive and enabling operational environment.
- Complete and implement the regulations flowing from the Education Act 2013.
- Foster the development of early childhood education through support for the development of an appropriate legislative framework and the development of a supportive operational environment.
- Strengthen further collaborative mechanisms for MoE engagement with government agencies and other non-government education sector stakeholders.
- Strengthen and enforce TVET quality standards so that TVET providers meet regional and international standards including accreditation of KIT with Pacific Regional Qualification Framework
- Improve access and entry opportunities for I-Kiribati into TVET programmes and qualifications through a range of strategies including the development and implementation of an Outer Island and Kiritimati Island strategy and identify opportunities for skills testing and gap training for existing workers.
- Diversification of TVET training to match industry needs.
- Rehabilitation of KIT Bikenibeu Campus
- Strengthening Government's workforce capacity to meet the demands for the Government's services through training programs for employees.
- Sustaining cultural skills and knowledge though promotion of cultural activities.
- Establishment, endorsement and implementation of the National Sport Policy.

#### **Key Performance Indicators:**

For each of the following key performance indicators, a major review of their status will be undertaken in 2016 to establish existing rates accurately. These results will form the benchmark for targets set for the period to the end of 2019.

- 1. The target for net enrolment rate for males and females in primary education is 100%.
- 2. The target for the Net Intake Rate (proportion of new entrants into class one primary) is 100% for males and females
- 3. The target for the Survival Rate for Class 5 is 100% for males and females
- 4. The target for the Transition Rate from Class 6 to Form 1 is 100% for males and females
- 5. The proportion of teachers having the required minimum qualification to teach is raised to 100%
- 6. Student teacher ratios in primary education to be reduced to 20.
- 7. Proportion of students performing at or above the STAKI expected level is raised to 60% in English, 70% in Te-Kiribati and 60% in Numeracy for Class 4 students and 60% in English, Te-Kiribati and Numeracy for Class 6 students.
- 8. 50% of students with disability enrolled in mainstream schools
- 9. 50% of students enrolled in Early Childhood Education
- 10. An increased number and proportion of KIT students complete their training and gain international quality assured qualifications.
- 11. Officer of the Watch training introduced
- 12. Training in port operations undertaken
- 13. Percentage increase in the number of qualified employees in the public service.
- 14. The establishment, endorsement, and implementation of the National Sport Policy.

# 2016-19 Key Priority Area 2: Economic Growth and Poverty Reduction

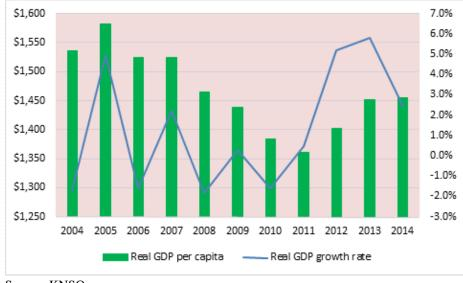


#### **Situation Analysis**

While economic growth has fluctuated wildly in the 2000s, by 2012 and 2013, real rates of GDP growth had risen by a high 5.2 per cent and 5.8 per cent respectively (Figure 5). This was followed by solid growth of 2.4 per cent in 2014. GDP was \$206.4 million in 2014 but GDP per capita was only \$1,838, among the lowest of all Pacific countries. Poverty and hardship are widespread with 21.8 per cent of the population under the Basic Needs Poverty Line in 2006<sup>6</sup>. Poverty is highest in South Tarawa (22.4 per cent) and lowest in the Line and Phoenix Islands (8.9 percent). Despite the high rates of poverty, expenditure below the basic needs food poverty line was only 4.9 per cent of the population with a low rate of .05 per cent for the Line and Phoenix islands.

General population health issues are contributing to loss of productivity, and increasing marginalisation and vulnerability. Environmental factors, including the challenge of climate change, and agricultural food production, impact people's daily lives and well-being.

Figure 5: Real GDP per capita, and Real Growth in GDP, Kiribati, 2004 to 2014



Source: KNSO

<sup>&</sup>lt;sup>6</sup> Analysis of the 2006 Household Income and Expenditure Survey, Kiribati

The Gini Coefficient of 0.39 per cent<sup>7</sup> suggests that income inequality in Kiribati is about the average of other Pacific nations. This most likely reflects the high level of subsistence living in the country.

Unemployment<sup>8</sup> is high with 30.6 per cent unemployed in 2010 but 57 per cent of the population are under the age of 24 and youth unemployment at 54 per cent is a cause for concern.

Kiribati Provident Fund information (Figure 6) shows that private sector employment has significantly risen in recent years. The number of KPF contributors in the private sector rose sharply from 2,156 in June 2009 to 3,277 in June 2015, an increase of 51.9 per cent. In the public sector, comparable figures were 7,027 for 2009 and 6,736 for 2015. While non-compliance means that not all private sector employees are covered by the KPF, the government employment data is in line with the 2010 Population Census information.

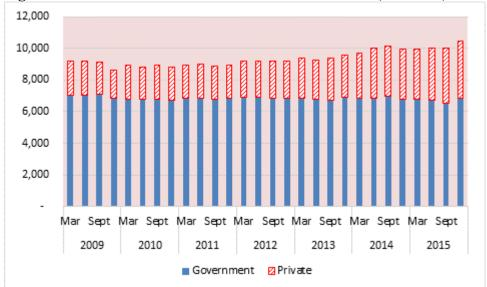


Figure 6: Public and Private Sector KPF Contributors, Kiribati, 2009-2015

Source: KPF

The Seasonal Workers Schemes in New Zealand and Australia have successfully contributed towards a more mobile labour force again returning remittances. However, more work, including robust marketing strategies, needs to be undertaken to increase the volume of seasonal workers from Kiribati. Work is also needed on programs such as financial literacy training to ensure that workers can derive the maximum benefits from such schemes.

With income from fishing licenses accounting for the majority of government income for some time, an emphasis on economic reform has been made to increase taxation revenue and thus broaden the revenue base. On 1 April 2014, VAT and an Excise Tax were introduced and Customs Duties were abolished. The effects of this new arrangement will see taxation revenue climb from \$29.6 million in 2013 to an estimated \$35 million in 2015. The

-

<sup>&</sup>lt;sup>7</sup> Analysis of the 2006 Household Income and Expenditure Survey, Kiribati

<sup>&</sup>lt;sup>8</sup> Kiribati Population Census 2010, KNSO

imposition of the VAT should also arrest the trend of non-compliance in company tax over the past few years.

Due to a record income from fishing licenses in 2013, Kiribati posted a surplus of \$21.2 million compared to a deficit of \$16.0 million the previous year (Figure 7). This was the first surplus recorded in Kiribati since 1998. In 2014, Kiribati also experienced a surplus of \$67.6 million and expected another surplus of \$117.2 million in 2015. While Government spending has increased in recent years the amount is significantly below revenue which has been a substantial change from conditions prior to 2012.

A new national fisheries strategy together with regional agreements have assisted the revenue from fishing licenses. Currently, the weather patterns are for an El Nino effect which commenced late in 2014 and is now at record levels. The El Nino brings warmer waters to the Pacific and higher fishing catches in Kiribati. However, catches will drop with changes in weather conditions so that Kiribati needs to ensure a more sustainable and stable level of income continually flows into the country.



Figure 7: Revenue, Expenditure, Deficits and Surpluses, Kiribati, 2007-2015

Source: MFED

With export markets limited to coconut products and fish, exports have traditionally been very low in Kiribati around \$7 million annually while imports are around the \$100 million mark, predominantly foodstuffs. The low export trends are attributed to limited product varieties and supply capacity.

Inclusive socio-economic development can only be realised when outer islands are developed and when a trading environment is encouraged. Economic activities have developed substantially in Tarawa within the last planning period. The outer islands however, remain economically underdeveloped.

Kiribati has very limited land and agriculture resources. The soils are shallow, alkaline and very low in organic matter content while water sources are mostly fragile shallow water

lenses that are susceptible to salt water incursion due to over-use, drought and sea level rise. The distance between the islands increases the complexities in the working environment, which is coupled with the poor means of communication to monitor the progress of activities.

Most agricultural food production (crops and livestock) is at subsistence level, while there have also been initiatives and commercial programs operating on a very small scale that have provided local markets with eggs, vegetables and other small farm products.

Remittances have been a large source of overseas income in the past. In 1990, a period when there were a high number of overseas seafarers compared to the total population, remittances amounted to 18 per cent of GDP<sup>9</sup>. In 2014, the figure had slipped to 9.6 per cent of GDP. This compares with 18 per cent in Samoa (2014) and 28 per cent in Tonga (2013). This change in Kiribati in more recent years can be attributed to the Global Financial Crisis, changes in vessel technology with larger ships, and increased competition from Asian nations. Lower amounts of seafarers' remittances have been occurring for a number of years, but particularly from 2007 during the Global Financial Crisis (see Figure 8). This negative growth was reversed in 2015.

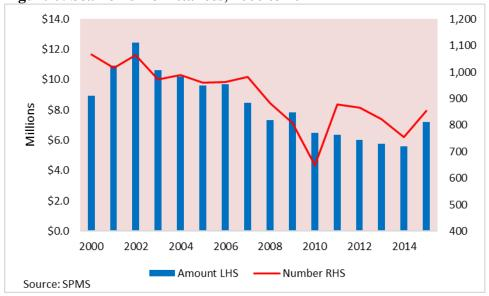


Figure 8: Seamen's Remittances, 2000 to 2014

The program of State Owned Enterprise (SOE) reform, has been embarked upon to improve the financial viability and management of SOE operations. A new SOE Act was introduced in 2013 which provided for placing our SOEs on a more business oriented footing. SOEs have to provide Statements of Intent to outline their business plans for the future. Community Service Obligations are being paid to some SOEs to maintain low prices for some essential services. For the first time the Government has entered into a Public Private Partnership with the new management of the Otintaai Hotel. Non-performing SOEs have been dismantled. Legislation has also been introduced to liberalize the telecommunications sector.

<sup>&</sup>lt;sup>9</sup> World Bank 2015

A new policy on the management of public sector debt has been adopted. This policy has meant that the Government will no longer enter into non-concessional loans which have been a drain on Government funds in the past.

While the public sector remains relatively high as a proportion of GDP, the Government has been promoting private sector growth through a Private Sector Development Strategy. The key challenge facing private sector development is the existence of outdated business laws which are not compatible with the current trade and development regime. This strategy intends to create an enabling environment for private sector growth by reviewing outdated business laws and to effectively implement the enacted business related laws to support the establishment of new businesses and overall growth of the private sector in Kiribati.

The Kiribati sovereign wealth fund, the Revenue Equalisation Revenue Fund (RERF) was capitalised through the proceeds of phosphate mining which ceased in 1979. The RERF plays two key roles. First, it serves as a capital base preserved for future generations. Secondly, it provides a financing function for recurrent deficits. At the end of 2015, the fund was \$756.3 million, the largest sovereign wealth fund in the Pacific.

Whereas there are financial institutions providing credit to the business community in Kiribati, access to affordable credit by small businesses still remains a challenge to entrepreneurship and business development. Constraints in accessing finance is attributed to strict collateral requirements as a security by the mainstream lending institutions.

Lack of a coherent trade and investment policy framework creates unpredictability in the business environment, which constrains the growth of trade and investment in Kiribati. While legislation exists to monitor the development of cooperatives in Kiribati, their full potential in fostering sustainable economic development is yet to be harnessed due to the lack of a national policy to guide the conduct of co-operative development.

Donors have played a large part in assisting with development in Kiribati through several means including soft loans, bilateral grants and regional programs. In 2014, the amount provided in official development assistance was \$105 million compared with the recurrent government expenditure of \$135.7 million. In 2014, for the first time, Kiribati received \$10.4 million from the World Bank, the ADB and New Zealand in budget support.

Collection of statistics needs to be enhanced to ensure that up-to-date data is available to make informed management decisions. Public dissemination of statistics also requires better centralised information systems. Fisheries management information (from surveys, fishery statistics, development activities, and other sources) is difficult to access because of inadequate library records, out-dated statistics collection methods, and poor reporting. Fisheries information is not currently organized in a manner that would support island by island resource assessments and island-based fisheries management plans.

#### **Goals and Strategies**

Solid and sustainable economic growth is the way to move people out of poverty and provide the necessary employment for the economic betterment of the population. Inclusive economic growth so that the more vulnerable groups are not disadvantaged is the overall aim. Acceleration of private sector employment through various policies to enhance private sector development is also a high priority. Further improvements in the management of State Owned Enterprises will assist with the aim of having SOEs operating on a more commercial footing.

Goal 2: To enhance inclusive economic development through improving and increasing sustainable employment, financial inclusion for vulnerable groups, structural and fiscal reforms and accelerating private sector development.


#### **Strategies**

- Support policies to raise income levels through various means including enhancing
  overseas employment opportunities to promote stronger growth in remittances;
  increasing domestic production especially in the outer islands through strengthening
  existing industries and promoting new industries to boost domestic and external trade.
- Provide sustainable development of the fishing industry and maximize economic returns from marine resources.
- Create employment opportunities through crewing arrangements with shipping companies and establishment of onshore development of fisheries resources.
- Strengthen fishery and catch management data.
- Promotion of private sector development including enhancing opportunities for external investors and reform of business law to create a conducive business environment.
- Strengthen and implement alternative business financing mechanisms to improve access to finance especially for Small and Medium-sized Enterprises as envisaged in the Private Sector Development Strategy.
- Formulate and effectively implement an Integrated Investment Policy Framework that supports the government business reform agenda and improves foreign investment opportunities in Kiribati. Specifically, business law reform will improve the ease of doing business in Kiribati.
- Maintain and build on social security mechanisms to ensure that the most vulnerable, particularly those that suffer from disasters and climate related extreme events, are cared for.
- Increase taxation and customs revenue through a range of initiatives including
  increasing the quality of VAT returns; reducing business and company tax arrears
  through better compliance and record keeping; self-assessment for business and
  company tax; and reviewing customs regulations.
- Establish effective financial public administration including improvements in the forecasting of taxation revenue and expenditure for the annual budget; and conducting reviews of internal processes to raise efficiency.
- Establish effective debt management controls including ensuring debt levels are sustainable; and monitoring and ensuring that the debt management policy is adhered to.

- Place State Owned Enterprises on a more commercial footing including the
  completion of the rationalisation of the coconut industry; rationalise at least two other
  SOEs including activities such as privatization, Public Private Partnerships (PPP),
  mergers or contracting out services; the production of annual Statements of Intent
  (SOIs) by all SOEs and the production of timely half yearly and annual reports by all
  SOEs.
- Enhance the collection and availability of statistics through the implementation of a
  National Strategy for the Development of Statistics. This will include a centralised
  national statistical website; undertaking a Household Income and Expenditure Survey;
  conducting the analysis of the 2015 Kiribati Population Census; compiling trade data;
  undertaking a Demographic and Health Survey; improving the data collection and
  management from Birth, Marriage and Death Registrations; improving fisheries data
  collection and improvements in health and education statistics.
- Ensuring aid effectiveness through improving aid coordination and donor harmonisation; compiling six monthly KDP Progress Reports and annual Sustainable Development Goals (SDG) Reports; undertaking biennial Development Partners' Forum and biennial UN Joint Strategy Meetings; maintaining a comprehensive database of projects; and providing support for monitoring of development projects.
- Promote the use of an integrated project monitoring system in Ministries and SOEs.
- Enhance management of the sovereign wealth fund, the Revenue Equalisation Reserve Fund (RERF), through monitoring the performance of RERF asset managers and the efficient utilisation of RERF assets.
- Maximize benefits that arise from trade opportunities through the development of a National Trade Policy Framework to increase supply capacity and create market conditions that link producers with the overseas markets.
- The Plan intends to implement products and export diversification strategies through the formulation and effective implementation of a coconut sector development strategy. It also intends to support the effective implementation of fisheries policy by encouraging investment in value added economic activities in the fisheries sector.
- Implementation of priorities under the Labour Migration Policy
- Expansion of international employment in new and existing markets through improved marketing and recruitment strategies.

#### **Key Performance Indicators:**

- 1. Real GDP growth to be at least 3% averaged annually
- 2. Private sector employment growth to be at least 20% over the period of the Plan.
- 3. Reduce by at least half the proportion of people of all ages living below national poverty line in 2006.
- 4. Bring to zero the number of people living in extreme poverty, currently estimated at less than \$1.25 a day.
- 5. Improve revenue through fisheries license fees through advocating the development of measures in PNA, FFA and WCPFC that will improve economic benefits from tuna for Kiribati while conserving the tuna stock.
- 6. Employment opportunities created through crewing arrangements with shipping companies and establishment of onshore development of fisheries resources.
- 7. Establish an integrated fisheries information management system.
- 8. Increase taxation revenue through improvements to the taxation and customs systems particularly through better compliance measures.
- 9. Conduct reviews to contribute to better public financial management.
- 10. Establish effective debt management controls.
- 11. Place State Owned Enterprises on a more commercial footing.
- 12. Enhance the collection and availability of statistics through the implementation of a National Strategy for the Development of Statistics.
- 13. Improvements in aid effectiveness.
- 14. Efficient utilisation of the Sovereign Wealth Fund (the Revenue Equalisation Reserve Fund) and enhancements in its management.
- 15. Implementation of an Investment Policy Framework.
- 16. Development of a National Trade Policy Framework.
- 17. Development and Implementation of a Coconut Sector Development Strategy.
- 18. Implementation of the Kiribati National Labour Migration Policy
- 19. Development of Kiribati workers' website
- 20. Participation of I-Kiribati workers in 5 new markets



# 2016-19 Key Priority Area 3: Health



#### **Situation Analysis**

Kiribati enters the 2030 UN development agenda with unfinished business regarding many of its health-related Millennium Development Goal targets. Life expectancy at birth in 2013 was 64 for males and 69 for females, 10 the second lowest in the Pacific after PNG.

Its under-five mortality rate (52.9 per 1,000 live births in 2013)<sup>11</sup> is the second highest among the Pacific Island countries after PNG, mainly due to neonatal mortality, malnutrition and common, life-threatening infections (such as pneumonia and diarrhoea). Problems include the lack of skills and capacity of maternal care attendants, particularly in the outer islands and the quality of maternal and child health facilities and equipment. Immunisation rates vary greatly between islands. Neither rotavirus nor pneumococcal conjugate vaccines are currently included in the national schedule.

120 ■ 1-4 yrs Mortality Rate 100 Infant Mortality Rate 80 60 40 20 0 2003 2005 2007 2009 2011 2013 1991 2001

Figure 9: Infant and Under 5 Mortality Rates, Kiribati, 1991 to 2013

<sup>&</sup>lt;sup>10</sup> WHO, Global Health Observatory Data Repository

<sup>&</sup>lt;sup>11</sup> MHMS

Source: MHMS

The MDG target for maternal mortality<sup>12</sup> in Kiribati was to reduce the rate to 25 by 2015. In 2013, the figure was nil because there were no maternal deaths that year. However, the figure was 150.6 in 2014, a significant variance from the target. The actual number of maternal deaths in Kiribati is quite low (4 in 2015), but due to the small population and relatively low number of live births annually, the figure is multiplied up to calculate a ratio per 100,000 live births, magnifying small variations. The average number of maternal deaths was 3.25 between 2012 and 2015 whereas the average number in the previous four-year period was 1.25.

The 2010 modern methods Contraceptive Prevalence Rate (CPR) was 18 per cent, a drop from 32 per cent in 2005 and 22 per cent in 2007 and is well below the MHMS target of 57 per cent.

Communicable diseases are endemic in Kiribati and most of them are associated with overcrowding and poor hygiene. Access to, and use of, safe water and basic sanitation are the best ways of promoting improved hygiene. However, potable water and sanitation remain large challenges with South Tarawa the biggest concern. Kiribati is one of four countries in the world that still has leprosy.

The incidence of tuberculosis is the highest in the Pacific. It has risen from 116 per 100,000 population in 1990 to a high of 605 in 1997 but has declined steadily since then until 2009. The incidence rate in 2014 was 497. Treatment rates have been declining since 2009. Diabetes is a major driver of the TB epidemic.

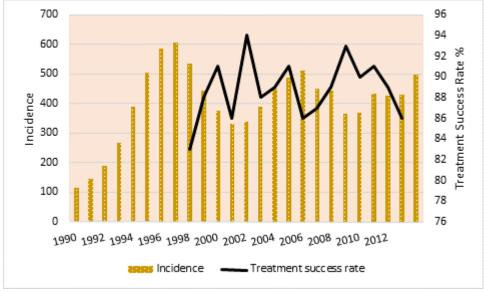


Figure 10: Incidence of TB and Treatment Success Rate, Kiribati, 1990-2014

Source:WHO

Non-communicative diseases such as diabetes are also a major cause of death in the Pacific Islands and Kiribati is no exception. Almost three-quarters of the adult population have personal NCD risk factors (elevated blood pressure, smoking, insufficient exercise, and

\_

<sup>&</sup>lt;sup>12</sup> The number of maternal deaths per 100,000 live births

obesity), and one quarter of adults over the age of 25 years are pre-diabetic or already on treatment for diabetes. Data on the incidence of diabetes have not been recorded well in the past but recent information suggests that diabetes continues to be a major health issue. The number of new cases of diabetes fell from 1,036 in 2009 to 809 in 2013 but has risen to an all-time high of 1,123 in 2014 (Figure 11).

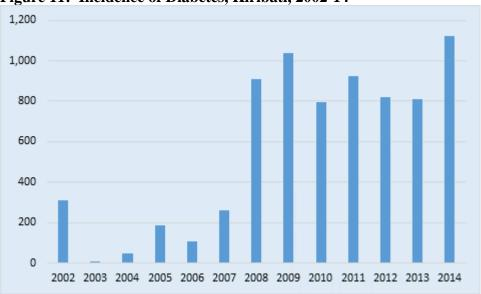


Figure 11: Incidence of Diabetes, Kiribati, 2002-14

Source: MHMS

Lower limb amputation as a result of diabetes and smoking is the most rapidly increasing reason for surgical admission at the national hospital and contributes significantly to the national burden of disability. Tobacco consumption in Kiribati is the highest in the South Pacific with 61.5 per cent of the population current smokers (74.0 per cent for males and 45.4 per cent for females).

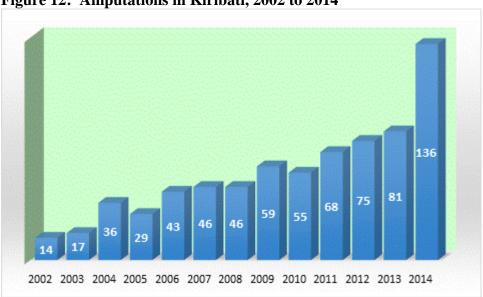
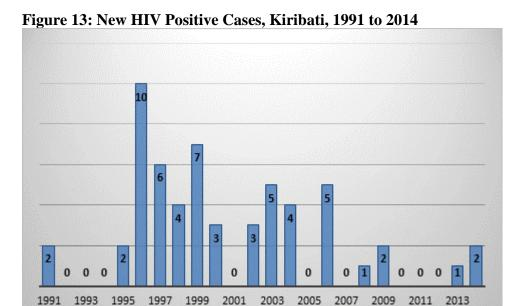


Figure 12: Amputations in Kiribati, 2002 to 2014

Source: MHMS

The first case of Human immunodeficiency virus (HIV) was diagnosed in 1991 and since then the number steadily increased but has dropped off in more recent years. Kiribati's incidence of HIV/AIDS was one of the highest in the Pacific. The total number of people ever diagnosed with HIV in Kiribati is 58. No new cases were detected in 2010, 2011 or 2012. There was one new case in 2013 and two new cases in 2014.



Source: MHMS

There are significant levels of gender-based violence, including towards adolescents and children. The Kiribati Family Health and Support Study published in 2010 showed that violence against women is prevalent. According to the study, 68 per cent ever-partnered women aged 15–49 reported experiencing physical or sexual violence, or both, by an intimate partner.

The disease statistics relating to water, sanitation and hygiene issues are at all-time highs, with more than 35,000 cases annually reported during 2010-2012, including diarrhoea, dysentery, conjunctivitis, rotavirus, giardia and fungal infections such as ringworm<sup>13</sup>. Dysentery and diarrhoea rates in South Tarawa are 350 cases/1000 population annually, including many infants. Kiribati has the second highest rate of under 5-year child mortality in the Pacific, with a reported 60 deaths per 1000 births. In 2010-2012, 16 deaths per year were attributable to water, sanitation and hygiene issues. Unsafe hygiene and sanitation practices are causing contamination of tank water, ground water and lagoon water. Targeted programs need to continue and be strengthened and water quality results need to be monitored more closely and published. The economic burden of poor water and sanitation on South Tarawa alone is estimated to be AUD 3.7–7.3 million, which equates to AUD 550-1,100 per household per annum. This estimate considers the health expenditure for households and government, the loss in economic productivity due to lost time and earning potential, the reduced benefits from tourism and impacts to fisheries.

<sup>&</sup>lt;sup>13</sup> Activity Design Document: Kiribati Water, Sanitation and Hygiene (WASH) Sector Programme

There is increasing sale of expired products in the market which has become a serious threat to health and safety of consumers. This is attributed to growth in businesses through increase in imported goods, without complementary measures to monitor and effectively enforce the Food Safety Act.

#### **Goals and Strategies**

Health plays an important role in economic development for Kiribati. Improved living standards would lead to a healthier population, improved economic performance and a productive future.

The Health Ministry Strategic Plan describes the demographic and socio-economic factors that provide a general context for health service demand in Kiribati. It also provides evidence of the need for action, as well as the main challenges for the health system in meeting these needs, in seven priority areas: non-communicable diseases (NCDs); population growth; maternal and child morbidity and mortality; communicable diseases; health service delivery; and gender-based violence (GBV) and youth issues.

Goal 3: Improve population health and health equity through continuous improvement in the quality and responsiveness of health services, and by making the most effective and efficient use of available resources.

#### Strategies:

- Strengthen initiatives to reduce the prevalence of risk factors for NCDs, and to reduce
  morbidity, disability and mortality from NCDs through tobacco and alcohol control,
  healthy eating and physical activities. In additional, prevention, detection and early
  treatment of cervical cancer, hypertension, heart disease, chronic lung disease,
  diabetes will be pursued.
- Through the Ministry of Public Works and Utilities, implement a Road Safety Action Plan to ensure that communities enjoy the benefits of improved and safe transport services and that road-related injuries and fatalities are minimised.
- Increase access to and use of high quality, comprehensive family planning services, particularly for women.
- Improve maternal, newborn and child health through care procedures during pregnancy, delivery and the immediate postpartum period and for the newborn; improve the skills and capacity of maternal care attendants; and improve maternal and child health facilities and equipment.
- Prevent the introduction and spread of communicable diseases through strengthening existing control programs on TB, Leprosy, and Lymphatic Filariasis. In addition, new initiatives will be pursued to increase access to, and use of, safe water and basic sanitation services, and promote improved hygiene.
- Improve the effectiveness and efficiency of health service delivery, including through expanding hospitals and clinics to meet demand; develop a formal asset maintenance and replacement programme for infrastructure and equipment; and improve procurement and supply of essential medical products, vaccines and technologies.
- Improve access to high quality and appropriate health care services for victims of gender based violence and services that specifically address the needs of youth, through implementation of the Standard Operating Procedure of Eliminating Sexual

- and Gender Based Violence (ESGBV) policy and build capacity of health care givers to sensitively handle the needs of victims of GBV.
- Improve sport and physical activity participation particularly for youth and people with disabilities as a means of improving health standards.
- Strengthen the implementation of the Foods Safety Act and establish foods standards to safeguard consumer health and safety

#### **Key Performance Indicators:**

- 1. Declining adult mortality rate from NCDs (30-69 years).
- 2. Declining number of diabetes related amputations.
- 3. Declining mortality rate from road traffic injuries number and rate of deaths per 100,000 population.
- 4. Declining adolescent birth rate for 10-14 years, 15-19 years per 1,000 girls in that age group.
- 5. Increased contraceptive contacts (all forms) as seen at health facilities per 1,000 population.
- 6. Maintaining the number of maternal deaths at zero or as close as possible.
- 7. Declining neonatal, infant and under 5 years mortality rates per 1,000 live births.
- 8. Increasing proportion of births attended by skilled health personnel.
- 9. Increasing or maintaining TB treatment success rate at or above 90%.
- 10. Achievement of 7 International Health Regulations core capacities for surveillance and response.<sup>14</sup>
- 11. At least three quarterly health and finance reports produced annually that track progress against core indicators for KHSP implementation.
- 12. Maintaining at least 40 health workers per 10,000 population. 15
- 13. Maintaining at least 80% availability of essential medicines and commodities at primary health care facilities.
- 14. Meeting the target for the number of outpatient consultations per capita. 16
- 15. Increasing proportion of cases dealt with by the Family Health Centre and other health facilities.

\_

<sup>&</sup>lt;sup>14</sup> WHO defines this indicator as the percentage of attributes of core capacities that have been attained at a specific point in time (WHO suggests this output indicator is assessed six monthly via a key informant survey). The 7 core capacities for Kiribati based on the Healthy Island Core Indicators are: (1) Surveillance; (2) Response; (3) Preparedness; (4) Risk communication; (5) Human resources; (6) Laboratory; and (7) Points of entry.

<sup>&</sup>lt;sup>15</sup> Using WHO definition of doctors, nurses and midwives

<sup>&</sup>lt;sup>16</sup> This measure is a proxy indicator for accessibility and utilisation of health services that may also reflect the quality of services provided. However, it does not measure the coverage of this service, but the average number of visits in a defined population. Low rates indicate poor availability and quality of services. Further, research has shown a close relationship between the number of doctor consultations and life expectancy, with consultation rates highest in countries with highest life expectancy. In OECD countries, the average number of consultations per capita is about six. A proposed WHO benchmark for developing countries is five consultations per capita per year.

# 2016-19 Key Priority Area 4: Environment



#### **Situation Analysis**

There are five key environmental policy areas identified by the Government: climate change; biodiversity conservation and management; waste management and pollution control; resource management; and environmental governance.

The Exclusive Economic Zone (EEZ) of Kiribati is 3.55 million sq km with a distance of 3,500 km from east to west (equivalent to the distance between Los Angles and Washington) and 1,500 from north to south. Land area is a total of 810 sq km. Kiribati is one of the few nations in the world that consists almost entirely of coral atolls which makes it in an extremely vulnerable state to climate change. These sandy islands have few natural resources including water and are prone to drought. As a consequence, traditionally the people have relied heavily on the sea for their livelihood.

New environmental threats that have emerged include pollution of the lagoons, build up of solid waste, depletion of water, pollution of water from salinity and waste products, deforestation, depletion of inshore fisheries and coastal erosion. Marine life is also under threat from pollution and plastic wastes. The spread of invasive species and agricultural pests and diseases, could potentially have a significant impact on the economy of Kiribati. Waste oil and other chemicals contribute to pollution. Litter has become an increasing problem. Hazardous e-waste and bulky waste (of old vehicles) both need managed collection and shipment out of Kiribati.

Population pressures have resulted in overcrowding that is putting stress on housing, land management, crucial public infrastructure and the natural environment including underground water reserves. Deteriorating water quality will also impact on people's health. The high rate of population growth in South Tarawa is causing stress on water and sanitation services. The migration of more people to Kiritimati Island also puts pressure on the Government with regards to an increasing number of squatters and other land use issues.

The Kiribati Joint Implementation Plan for Climate Change and Disaster Risk Management 2014-2023 (KJIP) sets out a holistic approach to integrate climate change and disaster risks

into all sectors. The Plan aims to reduce the vulnerability of the country to the impacts of climate change and disaster risks and to coordinate priorities for action.

Behavioural attitudes towards the environment and limited enforcement of the Environment Act and other environmental-related legislation are also concerns. There is a general lack of understanding among the population of the consequences of actions such as sand mining and over-fishing. However, in many cases, individuals have few alternatives and therefore fail to comply with existing legislation. The growing demand for building materials on South Tarawa for housing, infrastructure and improving coastal resilience will require concerted efforts to use the sustainably extracted supplies of aggregate dredged from the lagoon and to ensure that those who were reliant on sand-mining find alternative productive livelihoods.

Production of copra is inhibited because of the senility of coconut trees along with increasing salinity and declining fertility of the soils.

Kiribati is part of the Polynesia-Micronesia Biodiversity Hotspot. This is among 34 regions of the world where extraordinary levels of biodiversity and endemic species are combined with extremely high levels of threat. The Kiribati Biodiversity Area Report (2013) points out that 90 species found in Kiribati are listed as globally threatened on the *2010 IUCN Red List of Threatened Species*<sup>17</sup>.

A major issue of sustainability in the fishing industry is the protection of marine resources to ensure that the reduction in catch volume associated with overfishing does not occur. In Kiribati from 1 January 2015, the Phoenix Island Protected Area (PIPA) was closed to commercial fishing. PIPA, which makes up 11.3 per cent of the EEZ of Kiribati is the largest marine area on UNESCO's World Heritage List. PIPA will make a major contribution to ensuring the biodiversity of our region and the maintenance of fishing stocks well into the future.

There is potential for increasing tourism based on the fishing industry, in particular, as well as the abundant bird life on the outer islands. However, nature-based tourism initiatives will require parallel investment in water supply, sanitation, accommodation, energy, transport and telecommunications.

Valuable indigenous knowledge and practices can contribute positively to the sustainable use and effective management of natural resources and the environment and need to be taken into account in formulating policy and strategies.

Climate change is the major long term challenge for small island states, particularly those with coral atolls.

\_

<sup>&</sup>lt;sup>17</sup> www.iucnredlist.org

#### **Goals and Strategies**

Many environmental issues exist due to the inadequate human, institutional and financial capacity to effectively implement the environmental programs that could lead to improvement in some areas. It is therefore necessary to put more effort and emphasis into the environment and its related sectors to ensure that the environment is healthy and remains liveable for the people of Kiribati.

Goal 4: To facilitate sustainable development through approaches that protect biodiversity and support the reduction of environmental degradation as well as adapting to and mitigating the effects of climate change.

#### **Strategies**

- Reduce the vulnerabilities to the impacts of climate change and disaster risks through more programs designed to mitigate against climate change and more programs implemented to assist with the adaptation to climate change.
- Increased measures for the adaptation and mitigation of the effects of climate changes including "soft" methods such as the planting of more mangroves.
- Food and nutrition security through increasing crop and livestock diversity and increasing the contribution of agriculture to household income.
- Strengthening the capacity of extension, outreach and information services
- Sustainability in the fishing industry through the protection of marine resources to ensure that overfishing does not result in the reduction in catch volume.
- Biodiversity protected though the identification of pest and disease problems, development and promotion of control methods, and strengthened capacity to respond to pest problems including enhanced border security. This includes compliance with international standards in biodiversity management and enactment of biosecurity legislation.
- Soil management technologies appropriate for atoll conditions developed and adopted.
- A national campaign on waste management for a cleaner environment and better crop nutrition though methods such as utilising piggery wastes for composting.
- Improve and strengthen urban development policies and land planning for sustainable urban growth and private sector development. This includes the management of housing and utilities.
- Increasing nature based tourism to the outer islands through investment in water supply, sanitation, accommodation, energy, transport and telecommunications.
- Investigation of technical solutions to overcome the problems of urban growth and people affected by climate change.
- Measures to enhance waste management policies and pollution control are adopted.
- The viability of sustainable aggregate extraction and processing is maintained and compliance with restrictions on sand-mining is improved.

#### **Key Performance Indicators:**

- 1. Programs for the mitigation of climate change and adaptation to climate change increased.
- 2. Number of mangrove plantings increased.
- 3. Crop production, diversity and livestock numbers increased.
- 4. A new Food and Nutrition Security Policy finalised in 2016.
- 5. A new Biosecurity Act introduced.
- 6. Strengthened survey and planning capacity, and improvements in GIS and Data management systems.
- 7. The number of crop production technologies including hydroponics developed.
- 8. Number of community agreements developed and signed for the establishment of conservation areas.
- 9. Stock of fisheries maintained.
- 10. Number of landfill sites improved.
- 11. Amount of bulky scrap metal collected.
- 12. Urban development policy established.

# 2016-19 Key Priority Area 5: Governance



#### **Situation Analysis**

Despite development challenges, there are also opportunities. The I-Kiribati people have many strengths. These include a stable participatory democracy; strong community connection; a rich cultural life; many skills in community leadership; community and participatory decision making; rich marine resources; food processing; arts and crafts. There is a high level of participation in community, church and family life as well as a high level of volunteerism in communities. While this creates significant additional labour burdens for women and girls, it also provides opportunities to build on these strengths to work with communities, government, churches, faith based organisations and civil society organisations. With assistance from development partners, the Government is undertaking many activities aimed at decreasing family violence, increasing physical activity, supporting the elderly and youth, and working on national policies for disability and sport. The National Youth Policy requires review and updating and a more coordinated approach to implementing youth development programs.

The state of the Judiciary's buildings requires an upgrade. There have been no new premises since Colonial times. A new complex is needed to cater for Judicial Officers of the High Court and Magistrates' Court, archives for both the High Court and Magistrates' Courts, sheriff's archives, and a library. A library is a crucial to the justice system to provide the means for Judges, Magistrates, lawyers and the court's officers to research cases or other legal documents and publications. Security of the premises is also a problem.

For local government, a range of problem areas are required to be tackled. These include poor administrative management of councils which effects service delivery; a lack of transparency and accountability; a lack of capacity of staff; the unavailability of policy and tools for urban management; and a lack of resources for councils to deliver services to communities. Facilities and equipment for councils in the outer islands require upgrading.

Village Banks have not been operating effectively and require a review to provide the necessary micro finance services to outer islands.

For the Police Service, a wide range of initiatives are required to meet the problems facing the force. These include improvements in service (including customer service) and response level to the community; improvements in police/correction skills, supervision and management; the proper maintenance of station/divisional records to keep track and respond efficiently and effectively to irregularities; improvements in data collection (crime data and clearance rate, hotspots, recidivism, road safety, etc), analysis and reporting to provide accurate trends and informed decision-making; improvements in intelligence gathering and analysis through the establishment of a Command centre and other initiatives to provide real-time information to facilitate more efficient and effective decision-making; improvements in police discipline and ethical standards within the organisation; improvements in investigation and prosecution skills and management of cases; the empowerment of the community through community policing initiatives to participate in dispute resolution and crime prevention; addressing domestic violence, sexual abuse and other crimes impacting on women and children. As well, there is a need for the establishment of UN accredited training in peacekeeping operations to facilitate ongoing participation in international policing.

Domestic violence is high. The Kiribati Family Health and Support Study published in 2010 shows that violence against women is prevalent. According to the study, 68 per cent everpartnered women aged 15–49 reported experiencing physical or sexual violence, or both, by an intimate partner.

The major social issues in Kiribati include family breakdown, which in turn creates further complications such as child maintenance, child custody, and the alarming increase of juvenile cases which are all contributing to poverty. One of the best ways forward suggests that the Government needs to be proactive through Counselling and Advocating Parenting skills which are considered critical in preventing or minimizing social issues, and poverty in Kiribati. The Child, Youth and Family Welfare Act was enacted in 2013 with the emphasis on strengthening and supporting families.

According to the Kiribati National Disabilities Survey carried out in 2005, there were 3,840 people with disabilities, of which 2,122 were male and 1,718 were female. People with disabilities experience discrimination and face barriers to participating and accessing opportunities.

More work is required to lift capacity in the management and delivery of public service programs. The quality of the work of the Kiribati National Audit Office (KNAO) requires improving to be able to undertake performance audits of Ministries and SOEs. Training needs to be undertaken to raise public financial management standards and productivity levels more generally. Improvements in service delivery are required for the public sector to be managed more efficiently and capable of responding to community needs.

While legislation and regulations to monitor the development of cooperatives in Kiribati exist, the full potential of cooperatives in fostering sustainable economic development needs to be harnessed. The sector needs to become more diversified. Other challenges include internal problems related to governance and leadership, inadequate knowledge, management information systems, poor enforcement of existing regulations and lack of a policy to guide the conduct of co-operative development.

The capacity of the Ministry of Labour and Human Resource Development also needs to be strengthened in order to effectively administer the new labour laws to ensure compliance by both Government and private sector.

Local councils have limited supply of funds and require financial security to undertake long-term projects. Part of this security could involve the setting up of Trust Funds to enable councils to use interest payments to supplement recurrent spending and for expenditure on development projects.

#### **Goals and Strategies**

The quality and standards of Ministry services requires improvement to protect and enhance the dignity, rights, safety and welfare of Kiribati people. Strong active families and communities, healthy confident young people and children, violence free communities, and access to services for the vulnerable is important for the social growth of the nation. Obligations for the reporting and implementation of international conventions that have been ratified need to be met.

Goal 5: To strengthen national governance systems to promote the principles of good governance including accountability, transparency, and inclusiveness.

#### **Strategies**

- Review the Incorporated Societies Act and Religious Bodies Registration legislation and regulations to build a strong NGO sector and support to faith based organisations.
- Continue to actively monitor the implementation and reporting of Kiribati's obligations under ratified international conventions including the Human Rights Convention, the Convention on the Elimination of all forms of Discrimination against Women (CEDAW), the Convention on the Rights of Persons with Disabilities, the Convention on the Rights of the Child, and the Convention Against Corruption.
- Finalisation and Launching of the Kiribati National Disability Policy.
- Execution of the Kiribati Shared Implementation Plan on eliminating Sexual and Gender Based Violence.
- Support the implementation plan of the Children, Young People and Family Welfare Act 2013 to strengthen the roles of the family Institution as a way to minimize and prevent social issues.
- Formulation of a revised National Youth Policy 2017 to 2021.
- Finalisation and implementation of the National Gender Equality and Women's Development Policy.
- Improvements in the economic empowerment of women through the conduct of Women's Economic Empowerment Training and the development of a manual on Women's Economic Empowerment for trainers.
- Timely financial audits and performance audits of Ministries and SOEs undertaken by the KNAO.
- Development of a National Cooperative Policy to build the capacity of the cooperative movement through diversifying the range of cooperative enterprises, and promotion of good governance, compliance to laws, regulations and standards.
- Improve the public service governance through adopting transparency and accountability in services delivery by Government employees.

• Implementation and enforcement of the Employment and Industrial Relations Code and the Occupational Health and Safety Act.

#### **Key Performance Indicators:**

- 1. Increased training for Local Council officers.
- 2. Review of the Village Banks to provide micro finance to the outer islands.
- 3. Review of the Incorporated Societies Act and Religious Bodies Registration legislation.
- 4. Review of the National Youth Policy.
- 5. Finalisation of the Kiribati National Disability Policy.
- 6. Reduction in the number of domestic violence incidents and reported cases.
- 7. Endorsement of the Implementation Plan of the Community Outreach Programs on Parenting Skills and Social Welfare.
- 8. Improvements to the police service.
- 9. Timely financial and performance audits of Ministries and SOEs undertaken by the KNAO
- 10. High implementation and compliance against all obligations under ratified International Conventions.
- 11. Finalisation and Endorsement of National Gender Equality and Women Development Policy.
- 12. Development of a National Cooperative Policy to strengthen Cooperatives and Credit Unions.
- 13. Number of public service audits carried out.

### 2016-19 Key Priority Area 6: Infrastructure



#### **Situation Analysis**

Challenges from more frequent king tides and storms due to changing climate patterns have increasingly impacted the coastlines causing physical damage to assets and economic losses to Government and communities. A priority goal therefore is more strategic coastal protection initiatives including identification of vulnerable areas and introducing robust seawall designs to withstand the impacts of rising seas. One of the visible efforts in this direction is the total replacement of the "sandbag" seawall design with a new "mass-concrete" seawall design. Development of and adopting climate change proofing policies and codes for government, public and private buildings are also part of this plan.

The quality and quantity of safe water supply, especially on South Tarawa, are in a critical state where proper and effective intervention is needed now than later. The rain water harvesting system that is promoted and implemented in Kiribati by the Kiribati Adaptation Project Phase III, Water and Sanitation in Outer Islands (Kiriwatsan) and IFAD projects take into aims to increase the quantity of water available during the wet seasons. The use of simple hand pump system is also promoted as an option to improve the quality and quantity from ground water lens. There is an expectation that the use of solar desalination could be a medium term solution for improving the quality and quantity of water from the ground.

Water and Sanitation infrastructure to be built in the outer islands need to be easily maintained through building local communities' sense of ownership and capacities. The engagement and involvement of the communities during the implementation of the project is one of the options to encourage this sense of ownership and assist them improve their ability to maintain the installed systems in the long term.

Improvement of the water system in Kiritimati Island is progressing under Secretariat of the Pacific Community supervision and funding by the European Union. The system aims to provide enough water for communities living in the villages at Tabwakea, Tennessee and Ronton.

Development of the energy supply infrastructure has occurred under the KDP 2012-15 with a special focus on renewable sources of energy. Figure 14 shows the source of energy outputs for the country.

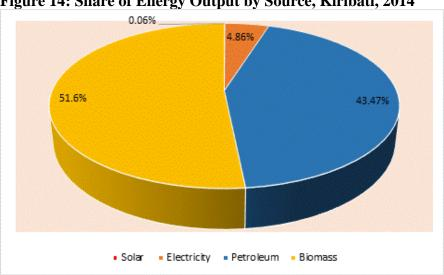


Figure 14: Share of Energy Output by Source, Kiribati, 2014

Source: MPWU

By 2016 three new solar photovoltaic systems will be connected to the PUB grid on South Tarawa with an additional peak capacity of 1.4 MW, or 30 per cent of peak demand. These include the Japan-funded 400 kw system, and the UAE-funded 500 kw system. A World Bank funded 516 kw system is to be installed on roof-tops at four sites and commissioned by mid-2016. With automated power management, the systems are expected to provide about 10 per cent of total demand and to save about \$800,000 in fuel costs annually.

Pilot trials of renewable energy options will continue on wind generation, coconut oil biofuel, solar-powered water pumps and hybrid mini-grid systems.

Connections of solar power points on the outer islands has been hampered by a number of problems including drought conditions on a number of islands which has affected the life of wet batteries. The installation of batteries which adopt new dry cell technologies will assist with the sustainability of power from solar energy. (See Figure 15).

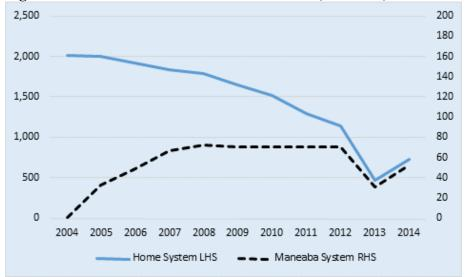


Figure 15: Solar Connections to Outer Islands, Kiribati, 2004-14

Source: KSEC

Inter-island connectivity is reliant on air and sea services to cover the vast distances of 3,300 km of ocean between the three island groups and to connect the 20 inhabited atolls to the main economic centres on South Tarawa in the west and Kiritimati in the east. Air services are unreliable and serve only the Gilbert group and sea services are unscheduled. A major upgrade of the international airports at Bonriki and Cassidy is in progress, and port expansion in Betio was completed in 2014. Priority now needs to be given to improving the capacity of the port on Kiritimati Island to accommodate regional, fishing and tourism vessels, and the wharves, jetties and airfields on the outer islands. Upgrading of Kanton Island airport in the Phoenix islands would support development of tourism potential and the feasibility of establishing an air link between Tarawa and Kiritimati. Intra-island transport and the provision of social services are hampered by the poor condition or lack of roads and causeways on the outer islands. The economically crucial causeway linking the Betio port and business centre to the rest of Tarawa and the Bonriki airport is at high risk of collapse and in urgent need of major reconstruction.

A Line and Phoenix Integrated Development Strategy is in progress. Implementation of key intervention components will require a number of fundamental planning and development issues to be resolved by Government and the community. These implementation components provide a means to address the priority issues in a systematic manner.

While the number of telephone connections has risen in recent years, Kiribati is one of the least "connected" countries in the world. The number of cellular subscribers per 100 people while rising substantially in recent years was 16.6 in 2013. The number of internet users per 100 people has multiplied dramatically but is still low at 11.5 in 2013. The majority of the population either has no access to information communication technologies (ICT) or unable to afford the service, which is often unreliable. Telecommunications for the Outer Islands requires upgrading especially for the provision of internet services.

#### **Goals and Strategies**

The development and maintenance of basic infrastructure to support transport, coastal protection, sanitation and water, and communications are fundamental to economic growth and health of the population. Reliable shipping and air services will contribute to economic development and assist with the potential of tourism, particularly to the outer islands. Development of sustainable energy resources is also fundamental for self-sufficiency and overcoming the burdens of high importation of fuel.

# Goal 6: To improve access to quality climate change resilient infrastructure in urban and rural areas

#### **Strategies:**

- Implement environmentally sustainable causeways in both the urban and rural areas including the completion of the new causeway between Betio and Bairiki.
- Undertake to complete the implementation of the roads and airfields upgrading in the outer islands.
- Identify and improve the infrastructure needs for the Line and Phoenix islands including the sea port and airport facilities on Kanton Island.
- Adoption of strategic coastal protection initiatives including identification of vulnerable areas and the introduction of robust seawall designs.

- Develop policies on environmentally sustainable designs and innovative building construction methods including the application of the Building Codes and full compliance, periodic reviews and update.
- Implement sustainable infrastructure by developing and adopting a comprehensive maintenance plan for major infrastructure.
- Promote and implement the use of safe water from ground and water harvesting and sanitation programmes including the following:
  - ➤ The South Tarawa Sanitation Improvement Sector Project and the South Tarawa Water and Sanitation Road Map 2011-2030;
  - ➤ The outer islands Kiriwatsan and IFAD Food and Water Project;
  - ➤ Installation of hand pumps in most villages on Abaiang under the USAID/SPREP funding;
  - > Support the completion of the Kiritimati Water Supply project.
- Improve water security for communities through development of water supplies from ground resources and rainwater harvesting, and explore use of solar-powered seawater desalination by reverse osmosis.
- Develop and promote the use of renewable energy in all sectors of the economy including the implementation of the Kiribati Integrated Energy Roadmap.
- Improve operational safety and oversight of international air transport infrastructure through the completion of the Kiribati Aviation Investment Project.
- Improve the inter-island transport system.
- Facilitate improved telecommunications connectivity for the Outer Islands.
- Promote training opportunities for professional and technical staff in relevant ministries including work attachments in local and overseas programmes.
- Upgrade and improve data storage and management and use by staff in Ministries.
- Upgrade and enhance the capacity of ministry professional and support staff in the use and application of appropriate levels of competency in the information and communication technology.
- Adoption of a medium-term reform plan of the PUB detailing the reform options to achieve operationally and financially sustainable electricity, water, and sanitation services.
- Identify and implement a medium-term reform plan and options to improve the operations and functionality of the Plant and Vehicle Unit.
- Commence the implementation of key components of the Line and Phoenix Integrated Strategy.

#### **Key Performance Indicators:**

- 1. Completion of the new causeway between Betio and Bairiki.
- 2. Complete roads and airfields upgrading on 8 outer islands under Phase 1 and Phase 2 by end of 2019.
- 3. Provide technical support for the development and improvement of infrastructure on Kanton Island.
- 4. Increased number of strategic coastal protection initiatives including the application of mass concrete seawalls.
- 5. Completion of the South Tarawa Sanitation Improvement Sector Project.
- 6. Comprehensive maintenance plan for major and critical infrastructures adopted.
- 7. Increased number of households' access to potable water.
- 8. Improve the water system in Kiritimati Island.
- 9. Increased number of solar energy connections.
- 10. Three solar photovoltaic systems connected to the PUB grid on South Tarawa by the end of 2016.
- 11. Energy efficient systems and standards developed and adopted.
- 12. Increased number of tanks for rain water harvesting.
- 13. Completion of the Kiribati Aviation Investment Project.
- 14. Increased rate of use of mobile phones and the internet.
- 15. Improved telecommunications connectivity for the Outer Islands
- 16. Adoption of a medium-term reform plan of the PUB.
- 17. Medium term reform options for the PVU adopted.



# Monitoring and Evaluation for Results

A key strategy of the 2016-19 KDP is the development and implementation of a National Strategy for the Development of Statistics (KPA 2). This will include the development of a centralised national statistical website where all statistical information from all Ministries will be stored.

The National Economic Planning Office will compile an analytical Progress Report of the KDP national performance on a bi-annual basis. At the national level, the Development Coordinating Committee (DCC) will provide quality assurance of the KDP through oversight and approval of these bi-annual progress reports. The Country Results Framework (Annex A) will provide the basis for monitoring the Plan. The performance information presented in the KDP Progress Report will be discussed and assessed by the DCC and decisions will be made in relation to management actions required. The six-monthly Progress Report will then be taken by the DCC to Cabinet. NEPO will also compile an annual summary report of the national performance of the post 2015 Sustainable Development Goals (SDGs). This report will also be assessed by the DCC before being taken to Cabinet.

A Mid-term Review of the KDP will be carried out after two and a half years of the Plan's operation. The Mid-Term Review in 2018 will measure progress on the implementation of the KDP through consultation with stakeholders and suggest areas of ongoing strengthening to facilitate improved and more efficient implementation. The Mid-Term Review will report to the DCC and ultimately Cabinet. The Mid-Term Review will assist in shaping the framework for the next KDP 2020-2023.

A final evaluation of the KDP will be conducted after four and half years of the Plan's implementation. The evaluation will be led by NEPO with support from development partners. The underlying principle of the evaluation will be to ensure independence and objectivity. The evaluation will assess the overall effectiveness of the KDP against its objectives, targets, and where possible, it will look at impacts. The evaluation will be considered by the DCC and the Cabinet.

Development partners will assist with the process of monitoring the KDP through the provision of relevant reports such as Project Mid-Term Reviews, Project Completion Reports and participation in the regular Donor Coordination meetings.

# Annex A: Country Results Framework for 2016-19

National Results/Outcomes	Strategies	Key Performance Indicators	Target	Means of Verification	Responsible Ministry
Key Objective: Improve	KDP 1: 1 ethe quality of education and training to	Human Resource Deve provide students with the	-	ogress to a productive	future by 2019
Outcome 1: An education and training system where quality, inclusive, equitable, technical and	Lift enrolment and participation of 6 year olds in Year 1 substantially through promotion of successful early engagement in learning	Net enrolment rate for males and females in primary education	100%	Education Digest	МоЕ
professional development opportunities are enhanced.	as a critical foundation for further learning.  As the critical foundation for	Net Intake Rate for males and females	100%	Education Digest	МоЕ
	ongoing learning and development, accelerate the transition into English in Primary and Junior Secondary School  Priority will be given to the	Survival Rate for Class 5 for males and females	100%	Education Digest	МоЕ
	further implementation of the National Curriculum and Assessment Framework, setting of national benchmarks, providing curriculum	Transition Rate from Class 6 to Form 1 for males and females	100%	Education Digest	МоЕ
	resources and writing of new syllabuses  Implement a strategy to integrate emerging developments in ICT into curriculum and school	Reduction of student teacher ratios in primary education.	20	Education Digest	МоЕ
	operations  Provide healthy and safe school buildings and facilities by reviewing and refocussing the school rehabilitation program in consultation with the Facilities Management Unit and stakeholders.  Secure ongoing funding for the delivery of the Primary School and Junior Secondary School (JSS) facilities maintenance schedule	Proportion of students performing at or above the STAKI expected level is raised.	60% in English, 70% in Te-Kiribati and 60% in Numeracy for Class 4 students; 60% in English, Te-Kiribati and Numeracy for Class 6 students.	Education Digest	МоЕ

National Results/Outcomes	Strategies	Key Performance Indicators	Target	Means of Verification	Responsible Ministry
	➤ Complete and implement the regulations flowing from the Education Act 2013. ➤ Establish collaborative mechanisms for MoE engagement with government agencies and other nongovernment education sector stakeholders. ➤ Establish a more explicit and sustained focus on the teacher skills needed to transform literacy and numeracy achievement levels in				
	Primary School.  Support skills development amongst teachers and increasing the professionalism of each teacher through lift teacher competencies to meet internationally recognized Teacher Service Standards and implement the Teacher Registration Process as part of strengthening professionalism	The proportion of teachers having the required minimum qualification to teach	100%	Education Digest	МоЕ
	➤ Effectively implement the Inclusive Education Policy to target children with disabilities and communicate and gain community acceptance of the policy of mainstreaming children wherever appropriate.  ➤ Strengthen teacher capabilities to teach to more diverse learning needs and design and develop a supportive and enabling operational environment.	Proportion of students with disability enrolled in mainstream schools	50%	Education Digest	МоЕ
	Foster the development of early childhood education through support for the development of an	Proportion of students enrolled in Early Childhood Education	50%	Education Digest	МоЕ

National Results/Outcomes	Strategies	Key Performance Indicators	Target	Means of Verification	Responsible Ministry
	appropriate legislative and the development of a supportive operational environment				·
	Establish, endorse, and implement the National Sport Policy	Policy endorsed	Policy endorsed and implemented by 2017	MWYSA records	MWYSA
	➤ Strengthening and enforcing TVET quality standards so that TVET providers meet regional and international standards including accreditation of KIT with Pacific Regional Qualification Framework ➤ Improve access and entry opportunities for I-Kiribati into TVET programmes and qualifications through a range of strategies including the development and implementation of an Outer Island and Kiritimati Island strategy and identify opportunities for skills testing and gap training existing workers.	Number and proportion of KIT students completing their training and gaining international quality assured qualifications.	Increased number and proportion	KIT records	MLHRD
	Officer of the Watch training introduced	Program introduced	New program instigated	MTC records	MLURD
	Training in port operations undertaken	Program introduced	New program instigated	MTC records	MLHRD
	Strengthening Government's workforce capacity to meet the demands for the Government's services through training programs for employees.	% increase in the number of qualified employees.	0% qualification gap	Workforce plan analysis	PSO

National Results/Outcomes	Strategies	Key Performance Indicators	Target	Means of Verification	Responsible Ministry			
Key Objective: To enhance	KDP 2: Economic Growth and Poverty Reduction  Key Objective: To enhance inclusive economic development through increasing sustainable employment, financial inclusion for vulnerable groups, structural and fiscal reforms and accelerating private sector development by the year 2019							
Outcome 1: Increased Sustainable economic development and improved standards of living for all I- Kiribati	Support policies to raise income levels through various means including enhancing overseas employment opportunities to promote stronger growth in remittances; increasing domestic production especially in the Outer Islands through strengthening existing industries and promoting new industries to boost domestic and external trade levels	Real GDP growth	At least 3% averaged annually	KNSO data	MFED			
	Promotion of private sector development including enhancing opportunities for external investors.	Private sector employment growth	At least 20% over the period of the Plan	KPF records	MFED			
	To provide sustainable development of sectors where Kiribati has a comparative advantage such as fisheries and coconuts through the implementation of products and export diversification strategies	% increase in Export volumes	Increase	KNSO data	MCIC/ MELAD/ MFMRD			
	Develop and effectively implement a Coconut Sector Development Strategy	Strategy produced	Strategy developed and implemented	Strategy document	MCIC			
	Implementation of an Investment Policy Framework	Growth in FDI	Increase	KNSO data	MCIC			
	Development of a National Trade Policy Framework	National Trade Policy Framework developed and implemented	Policy developed and implemented	Policy document	MCIC			
	Maintain and build on social security mechanisms to ensure that the most vulnerable, particularly those that	Reduce the proportion of people of all ages living below the	At least half	KNSO data	MFED			

National Results/Outcomes	Strategies	Key Performance Indicators	Target	Means of Verification	Responsible Ministry
	suffer from disasters and climate related extreme events are cared for.	national poverty line in 2006			
		The number of people living in extreme poverty, currently estimated at less than \$1.25 a day	Zero	KNSO data	MFED
	Improve revenue through fisheries license fees through advocating the development of measures in PNA, FFA and WCPFC that will improve economic benefits from tuna for Kiribati while conserving the tuna stock	Increased revenue from fishing licenses	Increased revenue	MFED data	MFED
	Creation of employment opportunities through crewing arrangements with shipping companies and establishment of onshore development of fisheries resources	Increased employment opportunities	Increased employment	MFMRD data and KPF data	MFMRD and KPF
	> Implementation of the Kiribati National Labour Migration Policy	Policy implemented	Increase of 100% in overseas employment by 2019.	MLHRD data	MLHRD
	Development of Kiribati workers' website	Number of hits on website	Increase number of hits over time	MLHRD data	MLHRD
	Participation of I-Kiribati workers in 5 new markets	Participation of I- Kiribati workers in new markets	5 new markets over the duration of the Plan	MLHRD data	MLHRD
Outcome 2: Efficiency and sustainability in Government finances	Increase taxation and customs revenue through a range of initiatives including increasing the quality of VAT returns; reducing business and company tax arrears through better compliance and record keeping; self-assessment for business and company tax; and reviewing customs regulations.	Increased taxation revenue through improvements to the taxation and customs systems particularly through better compliance measures.	Increased revenue	MFED data	MFED

National Results/Outcomes	Strategies	Key Performance Indicators	Target	Means of Verification	Responsible Ministry
Results/Outcomes	Establish effective financial public administration including improvements in the forecasting of taxation revenue and expenditure for the annual budget; and conducting reviews of internal process to raise efficiency.	Reviews established to contribute to better public financial management.	Reviews conducted	MFED reviews	MFED
	Establish effective debt management controls including ensuring debt levels are sustainable; and monitoring and ensuring that the debt management policy is adhered to.	Effective debt management controls.	Controls established	MFED information	MFED
	Enhance management of the sovereign wealth fund, the Revenue Equalisation Reserve Fund (RERF), through monitoring the performance of RERF asset managers and the efficient utilisation of RERF assets	Efficient utilisation of the Sovereign Wealth Fund (the RERF) and enhancements in its management.	Increased value of the RERF	MFED information	MFED
Outcome 3: Raised efficiency of State Owned Enterprises	Place State Owned Enterprises on a more commercial footing including the completion of the rationalisation of the coconut industry; rationalise at least two other SOEs including activities such as privatization, Public Private Partnerships (PPP), mergers or contracting out services; the production of annual Statements of Intent (SOIs) by all SOEs and the production of timely half yearly and annual reports by all SOEs.	Place State Owned Enterprises on a more commercial footing	Profitability of SOEs	MFED data	MFED
Outcome 4: Improved information available to the Government including through the production of	Enhance the collection and availability of statistics through the development and implementation of a National Strategy for the Development of Statistics. This will include the	Production of a National Strategy for the Development of Statistics.	National Strategy for the Development of Statistics adopted.	MFED website	MFED and MCTTD

National Results/Outcomes	Strategies	Key Performance Indicators	Target	Means of Verification	Responsible Ministry
accurate and timely statistics	development of a centralised national statistical website; undertaking a Household Income and Expenditure Survey; conducting the analysis of the 2015 Kiribati Population Census; and undertaking a Demographic and Health Survey; improve the data collection and management from Birth, Marriage and Death Registrations and improve the collection of health and education statistics	Development of a centralised national statistical website.	Whole of Government statistical collections on MFED website		
	> Strengthen fishery and catch management data	Establishment of an integrated fisheries information management system	System produced	MFMRD data	MFMRD
Outcome 5: Enhanced delivery of public service through effective use of development budget funds	Ensuring aid effectiveness through improving aid coordination and donor harmonisation; Compiling six monthly KDP Progress Reports and annual Sustainable Development Goals (SDG) Reports; undertake biennial Development Partners' Forum and biennial UN Joint Strategy Meetings; maintain a comprehensive database of projects; and providing support for monitoring of development projects.	Improvements in aid effectiveness.	Reports produced	MFED website	MFED

National Results/Outcomes	Strategies	Key Performance Indicators	Target	Means of Verification	Responsible Ministry
Key Objective: To improv	ve population health and health equity the making the most effectiv	KDP 3: Health rough continuous improve and efficient use of available.		esponsiveness of healt	h services, and by
Outcome 1: Strengthened initiatives to reduce the prevalence of risk factors	Reduce the prevalence of risk factors for NCDs, and reduce morbidity, disability and mortality from	Adult mortality rate from NCDs (30-69 years)	Declining rate	KHIS and MS1	MHMS
for NCDs, and to reduce morbidity, disability and mortality from NCDs.	NCDs through tobacco and alcohol control, healthy eating and physical activities. In additional, prevention, detection and early treatment of cervical cancer, hypertension, heart disease, chronic lung disease, diabetes will be pursued.	Number of diabetes related amputations	Declining number	KHIS	MHMS
Outcome 2: Increased access to and use of high quality, comprehensive family planning services,	Increased access to and use of high quality, comprehensive family planning services, particularly for women.	Adolescent birth rate for 10-14 years, 15-19 years per 1,000 girls in that age group	Declining rate	KHIS and MS1	MHMS
particularly for vulnerable populations including women whose health and wellbeing will be at risk if they become pregnant		Contraceptive Use: Contraceptive contacts (all forms) as seen at health facilities per 1,000 population	Increased number of contacts	KHIS and MS1	
Outcome 3: Improved maternal, newborn and	Improve maternal, newborn and child health through care	Maternal deaths	< zero deaths annually or as close as possible	KHIS and MS1	MHMS
child health.	procedures during pregnancy, delivery and the immediate postpartum and for the new-born; improve the skills and capacity of maternal care attendants;	Neonatal, Infant and Under 5 years' mortality rates per 1,000 live births	Declining rates	KHIS and MS1	
	and improve maternal and child health facilities and equipment.	Proportion of births attended by skilled health personnel	Higher proportion	KHIS and MS1	MHMS

National Results/Outcomes	Strategies	Key Performance Indicators	Target	Means of Verification	Responsible Ministry
Outcome 4: Prevention of the introduction and spread of communicable diseases, strengthened existing control programmes and ensuring Kiribati is prepared for any future outbreaks	Prevent the introduction and spread of communicable diseases through strengthening existing control programs on TB, Leprosy, and Lymphatic Filariasis. In addition, new initiatives will be pursued to increase access to, and use of, safe water and basic sanitation services, and promote improved hygiene.	TB treatment success rates	Increasing the rate or maintaining it at or above 90%	KHIS and MS1	MHMS
Outcome 5: Gaps in health service delivery are addressed and the pillars of the health system are strengthened	Improve the effectiveness and efficiency of health service delivery, including through expanding hospitals and clinics to meet demand; develop a formal asset maintenance and replacement programme for infrastructure and equipment; and improve procurement and supply of essential medical products, vaccines and technologies.	Achievement of 7 International Health Regulations core capacities for surveillance and response Number of quarterly health and finance reports produced that track progress against core indicators for	Core regulations present  At least 3 reports annually	Data from Health Information Unit and Finance Unit	MHMS
		KHSP implementation Number of health workers per 10,000 population Availability of essential medicines and commodities at primary health care facilities.	Maintaining at least 40 health workers per 10,000 population Maintaining at least 80% availability of essential medicines	MHMS ER and MFED data  A small random survey every 6 mths to look at the proportion of PHCs reporting no more than 2 months out of stock of no more than 2 of an essential list of 10 medicines	MHMS and MFED MHMS

National Results/Outcomes	Strategies	Key Performance Indicators	Target	Means of Verification	Responsible Ministry
		Number of outpatient consultations per capita	5 annually	KHIS and MS1	
Outcome 6: Improved access to high quality and appropriate health care services for victims of gender based violence, and services that specifically address the needs of youth.	Improve access to high quality and appropriate health care services for victims of gender based violence and services that specifically address the needs of youth, through implementation of Standard Operating Procedure of Eliminating Sexual and Gender Based Violence (ESGBV) policy and build capacity of health care givers to sensitively handle needs of victims of GBV.	Increased proportion of cases dealt with by the Family Health Centre and other health facilities	Increased proportion	KHIS and MS1	MHMS
Outcome 7: Strengthened road safety awareness	Road safety action plan targets achieved	Mortality rate from road traffic injuries - number and rate of deaths per 100,000 population	Declining rate	MHMS records	MICTTD, MPWU and MHMS

National Results/Outcomes	Strategies	Key Performance Indicators	Target	Means of	Verification	Resp	onsible Ministry
Key Objective: To faci	litate sustainable development through p	KDP 4: Environment rotection of biodiversity, effects of climate change			f environmental	degrad	lation and the
Outcome 1: To strengthen national capacity to effectively respond to the impacts of global climate change	Reduce the vulnerabilities to the impacts of climate change and disaster risks through more programs designed to mitigate against climate change and more programs implemented to assist with the adaption to climate change.	Number of programs to mitigate against climate change and number of programs to assist with adaptation to climate change	Increased	numbers	OB, MELAI MFED record		OB, MELAD, MFED
	Increased measures for the adaptation and mitigation of the effects of climate change including "soft" methods such as the planting of more mangroves	Number of mangroves planted	Increased	reased number MELAD recor		rds	MELAD
Outcome 2: Promotion of food and nutrition diversity	Food and nutrition security through increasing crop and livestock diversity and increasing the contribution	Crop production and diversity and livestock numbers increased	Increase in p	production	MELAD reco	rds	MELAD, MCIC
	of agriculture to household income  Strengthening the capacity of extension, outreach and information	A new Food and Nutrition Security Policy finalised in 2016	Policy a	dopted	Cabinet decisi	ion	MELAD
	services	The number of crop production technologies including hydroponics developed	Increased		MELAD reco	rds	MELAD
Outcome 3: Improvements in biodiversity including pest and disease problems identified, control methods	Biodiversity is protected though the identification of pest and disease problems, development and promotion of control methods, and	Biosecurity bill developed and implemented	Bill en	acted	Parliament deci	ision	MELAD
developed and promoted, and capacity to respond to pest problems strengthened	strengthened capacity to respond to pest problems including enhanced border security. This includes compliance to international standards in biodiversity	Number of community agreements developed and signed for the establishment of conservation areas.	Increased	number	MELAD reco	rds	MELAD

National	Strategies	<b>Key Performance</b>	Target	Means of	Verification	Resp	onsible Ministry
Results/Outcomes		Indicators					
	management and enactment of biosecurity legislation.  Soil management technologies appropriate for atoll conditions developed and adopted. A national campaign undertaken on waste management for a cleaner environment and better crop nutrition though methods such as utilising piggery						
	wastes for composting  Sustainability in the fishing industry through the protection of marine resources to ensure that the there is no loss of catch volume associated with overfishing.	Stock of fisheries maintained	Sustainab achie		FFA informa	ition	MFMRD
Outcome 4: Enhanced measures to address land development issues	➤ Improve land planning arrangements to be able to cater for sustainable urban growth	Strengthened survey and planning capacity, and improvements in GIS and Data management systems	Improvement and data ma syste	nagement	MELAD reco	ords	MELAD
Outcome 5: Behavioral change through education, awareness raising and research that promotes best	Measures to enhance waste management policies and pollution control are adopted	Number of landfill sites improved.  Waste recovery facility is managed.	Number of site Amount of b metal co	ulky scrap	MELAD reco		MELAD MELAD
waste management and pollution prevention practices Outcome 6: Improved quality of the environment in urban areas	Urban development policy established.	Policy approved	Policy approv	red by 2018	Cabinet reco	ords	MIA

National Results/Outcomes	Strategies	Key Performance Indicators	Target	Means of Verification	Responsible Ministry
Key Objective: To stren	gthen national governance systems so as t inc	KDP 5: Governance to promote the principles clusiveness by the year 20		ing accountability, tra	nsparency, and
Outcome 1: National governance systems improved to promote the principles of good governance including accountability, transparency, and	Increased training and resources for Local Council officers	Number of training sessions carried out to raise the capacity of staff and increase policy documentation and tools for urban management	Increased number	MIA records	MIA
inclusiveness	Review of the Village Banks to provide micro finance to the outer islands	Review undertaken	Review completed by 2019	MIA records	MIA
	Review of the National Youth Policy	Review undertaken	Review completed by 2017	MWYSA records	MWYSA
	Finalisation and Launching of the Kiribati National Disability Policy	Policy finalised	Policy launched by 2017	MWYSA records	MWYSA
	Reduction in the amount of domestic violence	Domestic violence reduced	Large reductions in the rate by 2019	Police records, records of women's shelters, surveys	MWYSA
	Endorsement of the Implementation Plan of the Community Outreach Programs on Parenting Skills and Social Welfare.	Implementation Plan endorsed	Implementation Plan endorsed by 2017	MWYSA records	MWYSA
	Finalisation and Endorsement of National Gender Equality and Women Development Policy.	Finalisation and endorsement of the Policy	By 2017	MWYSA records	MWYSA
	Development of a National Cooperative Policy to strengthen Cooperatives and Credit Unions.	Policy developed and approved	By 2018	MCIC records	MCIC
	Performance audits of Ministries and SOEs undertaken by the KNAO	Number of performance audits carried out	Increased number	KNAO records	KNAO

National Results/Outcomes	Strategies	Key Performance Indicators	Target	Means of Verification	Responsible Ministry
Results/Outcomes	> Improvements to the police	Service level	Improvement measured	Police records	KPPS
	service including response levels;	improvements	annually	ronce records	KIIS
	correction skills; the proper	improvements	aimuany		
	maintenance of records; data collection;				
	analysis and reporting; intelligence				
	gathering and analysis through the				
	establishment of a Command centre;				
	discipline and ethical standards;				
	investigation and prosecution skills and				
	case management; community dispute				
	resolution and crime prevention;				
	addressing domestic violence.				
	Meet and monitor the	Obligations carried out	All reporting obligations	MWYSA records	MWYSA
	implementation of Kiribati's obligations		under international		
	under ratified international conventions		conventions carried out		
	including the Human Rights				
	Convention, the Convention on the				
	Elimination of all forms of				
	Discrimination against Women				
	(CEDAW), the Convention on the				
	Rights of Persons with Disabilities, the				
	Convention on the Rights of the Child,				
	and the Convention Against Corruption				
	Review the Incorporated	Review carried out	Review completed	MWYSA records	MWYSA
	Societies Act and Religious Bodies				
	Registration legislation and regulations				
	to build strong NGO sector and support				
	to faith based organisations				
	> Improve the public service	Number of public	Completion of UNCAC	Review reports	PSO
	governance through adopting	service audits carried	review		
	transparency and accountability in	out			
	services delivery by Government				
	employees				

National Results/Outcomes	Strategies	Key Performance Indicators	Target	Means of Verification	Responsible Ministry		
KDP 6: Infrastructure  Key Objective: To improve access to quality infrastructure in urban and rural areas including the development of new infrastructure including water and sanitation, energy, shipping, airports and roads by the year 2019							
	Completion of the new causeway between Betio and Bairiki	Completed causeway	Causeway completed by 2019	Causeway Project Completion Report	MPWU		
Outcome 1: Improve access to quality climate change	Outer island roads and airfields upgraded	Number of OI roads and airfields upgraded	Total of 10 islands completed	MPWU records	MPWU		
resilient infrastructure in urban and rural areas	Improve the Kanton airfield and port facilities	Airfield and port facilities improved	Kanton runway and port used	MPWU, PIPA records	MPWU, MTTCD		
	> Increased number of strategic coastal protection initiatives	Number of new coastal protection initiatives completed	Increased number and length of coast line protected	MPWU records	MPWU		
	Maintenance plan for major infrastructures developed and adopted	Maintenance plan for major infrastructures adopted	Maintenance costs included in annual budgets	MPWU, annual budgets	MPWU		
	Completion of the South Tarawa Sanitation Improvement Sector Project	STSISP completed	STSISP completed by 2017	Project Completion Report	MPWU		
	Renewable energy systems tested and installed	A number of solar, bio- fuel, mini-grid and wind energy systems installed	Increase in level of output from renewable energy sources (Kw)	MPWU reports	MPWU		
	Three solar photovoltaic systems connected to the PUB grid on South Tarawa by the end of 2016	GRID systems completed	GRID systems completed by the end of 2016	Project Completions Reports	MPWU, PUB		
	Energy efficient systems and standards developed and adopted.	Energy efficient standards adopted	Minimum standards and energy labelling regulations adopted	MPWU, Cabinet decisions.	MPWU		
	Develop and adopt a fuel supply contract based on internationally acceptable standards	Fuel supply contract concluded and adopted	New fuel supply contract signed	KOIL records	KOIL		
	➤ Increased number of solar energy connections	Number of solar energy connections	Increased number of households connected	KSEC records	KSEC		

National Results/Outcomes	Strategies	Key Performance Indicators	Target	Means of Verification	Responsible Ministry
	Increased number of households' access to potable water	Number of new tanks for rain water harvesting installed	Increased number of rain water tanks	MPWU records	MPWU, MIA
		Number of hand pumps installed	Increase in number	MPWU and Council records	MPWU, MIA
	Completion of the Kiribati Aviation Investment Project	KAIP completed	KAIP completed by 2017	Project Completion Report	MPWU
	Improved quality, sustainability and efficiency in the delivery of services for power, water and sewerage for the people of South Tarawa at affordable tariffs.	PUB reforms carried out	Adoption of a medium- term reform plan	Report	PUB
	Improve the operational and functionality of the PVU	PVU operations reviewed and reformed	PVU new structure adopted	MPWU report	MPWU
	Improved water distribution services in Kiritimati.	Rates of water distribution	Increased rate	MPWU records	MPWU
	Increased rate of usage of mobile phones and the internet	Rates of usage	Increased rates	World Bank data	MICTTD
	Improved telecommunications connectivity for the Outer Islands	Number of islands connected	Increased number	MICTTD records	MICTTD

# Annex B: The Link between the KDP, Sustainable Development Goals, Istanbul Plan of Action, SIDS Accelerated Modalities of Action (SAMOA) Pathway and the Framework for Pacific Regionalism

Kiribati Development Plan	Sustainable Development Goals	Istanbul Plan of Action	SIDS Accelerated Modalities of Action (SAMOA Pathway)	Framework for Pacific Regionalism (2015 Forum meeting priorities)
KPA 1: Human Resource Development	Goal 4: Ensure inclusive and equitable quality education and promote lifelong learning opportunities for all	Human and social development - education and training and youth development	Investment in all forms of education and training for decent work for all	
KPA 2: Economic Growth and Poverty Reduction	Goal 1: End poverty in all its forms everywhere  Goal 2: End hunger, achieve food security and improved nutrition and promote sustainable agriculture  Goal 8: Promote inclusive and sustainable economic growth, employment and decent work for all  Goal 10: Reduce inequality	Trade (not an explicit target area in KDP)  Economic shocks - global impact on prices, currency, remittances, FDI, tourism  Social protection	Sustained and sustainable, inclusive and equitable economic growth with decent work for all  Food security and nutrition	Increasing economic returns from fisheries resources
	within and among countries			
KPA 3: Health	Goal 3: Ensure healthy lives and promote well-being for all	Population and primary health	Health and non-communicable diseases	Substantial burden that cervical cancer places on women and girls in the Pacific region

Kiribati Development Plan	Sustainable Development Goals	Istanbul Plan of Action	SIDS Accelerated Modalities of Action (SAMOA Pathway)	Framework for Pacific Regionalism (2015 Forum meeting priorities)
	Goal 11: Make cities inclusive, safe, resilient and sustainable	Agriculture, food security and rural development	Disaster risk reduction	Ensuring the sustainable management of fisheries Climate change remains the
	Goal 12: Ensure sustainable consumption and production patterns	Climate change and environment sustainability	Climate change	single greatest threat to the livelihood, security and well-being of the peoples of the Pacific
KPA 4: Environment	Goal 13: Take urgent action to combat climate change and its impacts	Disaster risk reduction	Oceans and seas	
	Goal 14: Conserve and sustainably use the oceans, seas and marine resources		Sustainable production and consumption	
	Goal 15: Sustainably manage forests, combat desertification, halt and reverse land degradation, halt biodiversity loss		Biodiversity Invasive alien species Management of waste and chemicals	
KPA 5: Governance	Goal 5: Achieve gender equality and empower all women and girls	Gender equality and empowerment of women	Gender equality and empowerment of women	
	Goal 16: Promote just, peaceful and inclusive societies	Good governance at all levels	Social development	
KPA 6: Infrastructure	Goal 6: Ensure access to water and sanitation for all	Productive capacity - infrastructure; energy; and technology	Sustainable energy	Unprecedented economic and educational opportunities that Information Communications Technologies (ICT) offers,

Kiribati Development Plan	Sustainable Development Goals	Istanbul Plan of Action	SIDS Accelerated Modalities of Action (SAMOA Pathway)	Framework for Pacific Regionalism (2015 Forum meeting priorities)
				including access to world markets and global knowledge
	Goal 7: Ensure access to affordable, reliable, sustainable and modern energy for all Goal 9: Build resilient	Water and sanitation	Water and sanitation	
	infrastructure, promote sustainable industrialization and foster innovation		Sustainable transport	
Means of Implementation	Goal 17: Revitalize the global partnership for sustainable development	Mobilizing financial resources for development and capacity-building (domestic revenue, ODA, external debt, FDI, remittances)	Means of implementation, including: a) Partnerships; b) Financing; c) Trade; d) Capacity Building; e) Technology; f) Data and Statistics; g) Institutional Support for SIDS	